

The Right Connection®

Hose Catalogue

Customer Service: +44 (0)1772 323529

EMICAL SED UHIMUPE IN BLD 1 JIIE

HYGENCEDABERIDBAR

www.dixoneurope.co.uk

Dixon Group Europe is a specialist supplier of industrial hose and hose assemblies; we are certified to the Pressure Equipment Directive 2014/68/EU to manufacture flexible hose assemblies positioning us as a market leader in this field.

At Dixon we are driven to provide 'the right connection' in meeting specific hose requirements across all industries. Our strength in service, support and advice ensure the correct specification of bespoke hose assemblies and couplings.

With manufacturing and engineering facilities approved to BSI ISO 9001 and with over a 100 years' experience, Dixon can design and produce fully tested and certified customised hose solutions to meet and resolve our customers' fluid & air handling challenges.





Hose Catalogue

Air & Water

| A101AS-T3 | |
|-----------|---|
| A101HP | |
| A102HP | |
| A103HP | 5 |
| A105HP | |
| A116EU100 | |
| A190 | |
| A190Y | 7 |
| A210 | 8 |
| A216 | |
| Delvac | 9 |
| Irribulk | 9 |
| | |

Food & Beverage

| SANB | 10 |
|-------------|----|
| SANF | 10 |
| SAN-SIL | 11 |
| Delikatesse | 11 |
| PREMVIN | 12 |

Oil, Chemical & General Purpose

| BAKU | 13 |
|--------|----|
| A104 | |
| A110 | |
| A125 | 14 |
| A420 | |
| A430 | 15 |
| A460 | 16 |
| A400EU | 16 |

A410 17 A416 17 A901GG 18 A901AG 18 A906PG 19 A911SG 19

Steam

| A230 | .20 |
|--------|-----|
| A235BK | .20 |
| A235BU | .21 |

Abrasive

| A361 | 22 |
|----------|----|
| Premflex | 22 |

Metallic & PTFE

| Metallic | 23 |
|----------------------------|----|
| PTFE | 26 |
| Metallic & PTFE Assemblies | |

Specialist & Custom Built

| Bulkstream | |
|-----------------------------|-----|
| Heat Traced Hose | |
| GSM Hose | .31 |
| Hose Fittings & Accessories | 32 |
| Technical Information | 37 |
| Terms & Conditions | 51 |





A101AS-T3 - Dixon Anti-Static Air/Water Hose 20 Bar



| Technical Characteristics | | | |
|---------------------------|--|--|--|
| Application | Widely used in offshore oil and gas industries where a spark free environment is crucial | | |
| Cover | Black smooth extruded, anti-static, abrasion, oil mist, ozone and weather resistant EPDM | | |
| Branding | DIXON A101AS T3 AIR WATER 20 BAR 3:1 BS2878 | | |
| Reinforcement | High tensile strength textile plies | | |
| Lining | Black extruded anti-static, oil mist resistant EPDM | | |
| Temperature | From -30°C to +80°C intermittent use up to 100°C | | |
| Safety Factor | 3:1 | | |

| Sizes | | | | | |
|-------------|-------------|-------------------------------|-----------------------------|-------------------------|--------------------|
| I.D (mm) | O.D (mm) | Max Working Pressure (Bar) | Min Burst Pressure (Bar) | Min Bend Radius (mm) | Weight (Kg/Mtr) |
| 6 | 14 | 20 | 60 | 55 | 0.21 |
| 10 | 17 | 20 | 60 | 75 | 0.24 |
| 13 | 20.5 | 20 | 60 | 100 | 0.31 |
| 19 | 29 | 20 | 60 | 120 | 0.56 |
| 25 | 36 | 20 | 60 | 150 | 0.70 |

A101HP - Dixon Air/Water Hose 20 Bar



| Technical Characteristics | | | |
|---------------------------|--|--|--|
| Application | Used in various air and water applications in agriculture, construction, plant & civil engineering | | |
| Cover | Black smooth extruded, abrasion, ozone and weather resistant EPDM/SBR | | |
| Branding | DIXON A101HP AIR/WATER BS5118/2 & ISO2398 20 BAR SF 3:1 | | |
| Reinforcement | High tensile strength textile plies | | |
| Lining | Black extruded oil mist resistant NR/SBR | | |
| Temperature | From -20°C to +80°C | | |
| Safety Factor | 3:1 | | |

| Sizes | | | | | |
|-------------|-------------|-------------------------------|-----------------------------|-------------------------|--------------------|
| I.D (mm) | O.D (mm) | Max Working Pressure (Bar) | Min Burst Pressure (Bar) | Min Bend Radius (mm) | Weight (Kg/Mtr) |
| 6 | 13 | 20 | 60 | 60 | 0.18 |
| 8 | 15 | 20 | 60 | 80 | 0.21 |
| 10 | 17 | 20 | 60 | 100 | 0.25 |
| 13 | 21 | 20 | 60 | 130 | 0.35 |
| 19 | 29 | 20 | 60 | 190 | 0.48 |
| 25 | 36 | 20 | 60 | 250 | 0.67 |

All Hose Assemblies compliant with Pressure Equipment Directive 2014/68/EU



A

A102HP - Dixon Air/Water Hose 20 Bar

| DIXON A TOZHP AIRMATER 20 BAR SF 3.1 | Technical Characteristics | | |
|--------------------------------------|---------------------------|--|--|
| | Application | Used in various air and water applications in agriculture, construction, plant & civil engineering | |
| | Cover | Yellow smooth extruded, abrasion, ozone and weather resistant EPDM/SBR | |
| | Branding | DIXON A102HP AIR/WATER BS5118/2 & ISO2398 20 BAR SF 3:1 | |
| | Reinforcement | High tensile strength textile plies | |
| | Lining | Black extruded oil mist resistant NR/SBR | |
| | Temperature | From -20°C to +80°C | |
| | Safety Factor | 3:1 | |

| | Sizes | | | | |
|-------------|-------------|-------------------------------|-----------------------------|-------------------------|--------------------|
| I.D (mm) | O.D (mm) | Max Working Pressure (Bar) | Min Burst Pressure (Bar) | Min Bend Radius (mm) | Weight (Kg/Mtr) |
| 13 | 21 | 20 | 60 | 130 | 0.35 |
| 19 | 29 | 20 | 60 | 190 | 0.48 |
| 25 | 36 | 20 | 60 | 250 | 0.67 |

A103HP - Dixon Multi Utility Hose 20 Bar

| | Technical Characteristics | | | |
|------------------------------------|---------------------------|---|--|--|
| DIXON A 103HP MULTI UTILITY 20 BAR | Application | Multi-purpose hose used in steel mills, shipyard, foundries, automotive and construction industries. For use in wide range of media including air, water and inert gases | | |
| TITY 20 BAR | Cover | Blue smooth extruded, oil mist, abrasion, ozone and weather resistant EPDM/SBR | | |
| | Branding | DIXON A103HP Multi Utility 20 BAR SF 3:1 | | |
| | Reinforcement | High tensile strength textile plies | | |
| | Lining | Black extruded SBR/NR oil mist resistant | | |
| | Temperature | From -20°C to +90°C | | |
| | Safety Factor | 3:1 | | |


| | | Siz | zes | | |
|-------------|-------------|-------------------------------|-----------------------------|-------------------------|--------------------|
| I.D (mm) | O.D (mm) | Max Working Pressure (Bar) | Min Burst Pressure (Bar) | Min Bend Radius (mm) | Weight (Kg/Mtr) |
| 19 | 29 | 20 | 60 | 190 | 0.65 |
| 25 | 36 | 20 | 60 | 250 | 0.88 |
| | | | | | |

All Hose Assemblies compliant with Pressure Equipment Directive 2014/68/EU

We reserve the right to change hose specifications without prior notice



A105HP - DIXON Multi Utility Hose 20 Bar



| | Technical Characteristics |
|---------------|---|
| Application | Multi-purpose hose used in steel mills, shipyard, foundries, automotive and construction industries. For use in wide range of media including air, water and inert gases |
| Cover | Green smooth extruded, oil mist, abrasion, ozone and weather resistant EPDM/SBR |
| Branding | DIXON A105HP Multi Utility 20 BAR SF 3:1 |
| Reinforcement | High tensile strength textile plies |
| Lining | Black extruded SBR/NR oil mist resistant |
| Temperature | From -20°C to +90°C |
| Safety Factor | 3:1 |

| Sizes | | | | | |
|-------------|-------------|-------------------------------|-----------------------------|-------------------------|--------------------|
| I.D (mm) | O.D (mm) | Max Working Pressure (Bar) | Min Burst Pressure (Bar) | Min Bend Radius (mm) | Weight (Kg/Mtr) |
| 19 | 29 | 20 | 60 | 190 | 0.65 |
| 25 | 36 | 20 | 60 | 250 | 0.88 |

A116EU100 - Dixon High Temperature Air Hose 40 Bar



| | Technical Characteristics | | | | |
|---------------|---|--|--|--|--|
| Application | Robust heavy duty high pressure air hose for quarry, mining and construction industries | | | | |
| Cover | Yellow pin pricked, mandrel wrap, ozone, oil mist and weather resistant EPDM | | | | |
| Branding | DIXON LOGO A116EU100 AIR 40 BAR S:F 3:1 TEMP 100°C | | | | |
| Reinforcement | High tensile strength steel wire plies | | | | |
| Lining | Black SBR oil mist resistant | | | | |
| Temperature | From -30°C to +100°C | | | | |
| Safety Factor | 3:1 | | | | |



| Sizes | | | | | |
|-------------|-------------|-------------------------------|-----------------------------|-------------------------|--------------------|
| I.D (mm) | O.D (mm) | Max Working Pressure (Bar) | Min Burst Pressure (Bar) | Min Bend Radius (mm) | Weight (Kg/Mtr) |
| 51 | 65 | 40 | 120 | 510 | 1.97 |
| 76 | 95 | 40 | 120 | 760 | 4.33 |
| 102 | 121 | 40 | 120 | 1020 | 5.65 |

All Hose Assemblies compliant with Pressure Equipment Directive 2014/68/EU



A


A190 - Dixon Air/Water Hose 20 Bar



| | Technical Characteristics |
|---------------|---|
| Application | Robust mandrel built hose for arduous applications in mining and construction |
| Cover | Black mandrel wrap, abrasion, ozone and weather resistant SBR |
| Branding | DIXON LOGO, A190 AIR WATER EN 2398 2008 - 20 BAR - SF 3:1 |
| Reinforcement | High tensile strength textile plies |
| Lining | Black SBR oil mist resistant |
| Temperature | From -20°C to +70°C |
| Safety Factor | 3:1 |

| | Sizes | | | | | |
|-------------|-------------|-------------------------------|-----------------------------|-------------------------|--------------------|--|
| I.D (mm) | O.D (mm) | Max Working Pressure (Bar) | Min Burst Pressure (Bar) | Min Bend Radius (mm) | Weight (Kg/Mtr) | |
| 13 | 23 | 20 | 60 | 91 | 0.40 | |
| 19 | 30 | 20 | 60 | 133 | 0.60 | |
| 25 | 37 | 20 | 60 | 175 | 0.70 | |
| 32 | 46 | 20 | 60 | 224 | 1.30 | |
| 38 | 52 | 20 | 60 | 266 | 1.50 | |
| 51 | 65 | 20 | 60 | 357 | 1.90 | |
| 76 | 92 | 20 | 60 | 532 | 3.20 | |
| | | | | | | |

A190Y - Dixon Air/Water Hose 20 Bar



| | Technical Characteristics | | | | |
|---------------|---|--|--|--|--|
| Application | Robust mandrel built hose for arduous applications in mining and construction | | | | |
| Cover | Yellow mandrel wrap, abrasion, ozone and weather resistant SBR | | | | |
| Branding | DIXON LOGO, A190 AIR WATER EN 2398 2008 - 20 BAR - SF 3:1 | | | | |
| Reinforcement | High tensile strength textile plies | | | | |
| Lining | Black SBR oil mist resistant | | | | |
| Temperature | From -20°C to +70°C | | | | |
| Safety Factor | 3:1 | | | | |

| | Sizes | | | | |
|-------------|-------------|-------------------------------|-----------------------------|-------------------------|--------------------|
| I.D (mm) | O.D (mm) | Max Working Pressure (Bar) | Min Burst Pressure (Bar) | Min Bend Radius (mm) | Weight (Kg/Mtr) |
| 13 | 23 | 20 | 60 | 91 | 0.40 |
| 19 | 30 | 20 | 60 | 133 | 0.60 |
| 25 | 37 | 20 | 60 | 175 | 0.70 |
| 32 | 46 | 20 | 60 | 224 | 1.30 |
| 38 | 52 | 20 | 60 | 266 | 1.50 |
| 51 | 65 | 20 | 60 | 357 | 1.90 |
| 76 | 92 | 20 | 60 | 532 | 3.20 |
| | | | | | |

All Hose Assemblies compliant with Pressure Equipment Directive 2014/68/EU



A210 - Dixon Water Suction & Delivery Hose 10 Bar



| | Technical Characteristics |
|---------------|--|
| Application | Industrial hose for water and mild abrasives. For use in construction and civil engineering |
| Cover | Black mandrel wrap, ozone and weather resistant SBR |
| Branding | DIXON LOGO, A210 WATER S&D 10 BAR/700mmHg SF 3:1 |
| Reinforcement | High tensile strength textile plies, carbon wire helix |
| Lining | Black SBR |
| Temperature | From -20°C to +70°C |
| Safety Factor | 3:1 |

| I.D (mm) O.D (mm) Max Working Pressure (Bar) Min Burst Pressure (Bar) Min Bend Radius (mm) Weight (Kg/Mtr) 25 35 10 30 150 0.80 32 43 10 30 190 1.00 38 47 10 30 266 1.00 51 62 10 30 357 1.80 63 74 10 30 441 220 | Sizes | | | | | | | |
|--|-------|-----|----|----|------|------|--|--|
| 32 43 10 30 190 1.00 38 47 10 30 266 1.00 51 62 10 30 357 1.80 | | | - | | | - | | |
| 38 47 10 30 266 1.00 51 62 10 30 357 1.80 | 25 | 35 | 10 | 30 | 150 | 0.80 | | |
| 51 62 10 30 357 1.80 | 32 | 43 | 10 | 30 | 190 | 1.00 | | |
| | 38 | 47 | 10 | 30 | 266 | 1.00 | | |
| 63 74 10 30 441 2.20 | 51 | 62 | 10 | 30 | 357 | 1.80 | | |
| 10 50 441 2.20 | 63 | 74 | 10 | 30 | 441 | 2.20 | | |
| 76 87 10 30 532 2.80 | 76 | 87 | 10 | 30 | 532 | 2.80 | | |
| 102 114 10 30 714 4.30 | 102 | 114 | 10 | 30 | 714 | 4.30 | | |
| 152 169 10 30 1064 9.50 | 152 | 169 | 10 | 30 | 1064 | 9.50 | | |

A216 - Dixon Water Suction & Delivery Hose 16 Bar




| Technical Characteristics | | | | | | |
|---------------------------|--|--|--|--|--|--|
| Application | Industrial hose for water and mild abrasives. For use in construction and civil engineering | | | | | |
| Cover | Black mandrel wrap, abrasion, ozone and weather resistant SBR | | | | | |
| Branding | DIXON LOGO A216 WATER S&D 16 BAR SF 3:1 BAR | | | | | |
| Reinforcement | High tensile strength textile plies, double helix | | | | | |
| Lining | Black SBR | | | | | |
| Temperature | From -35°C to +70°C | | | | | |
| Safety Factor | 3:1 | | | | | |

| Sizes | | | | | | | |
|-------------|-------------|-------------------------------|-----------------------------|-------------------------|--------------------|--|--|
| I.D (mm) | O.D (mm) | Max Working Pressure (Bar) | Min Burst Pressure (Bar) | Min Bend Radius (mm) | Weight (Kg/Mtr) | | |
| 51 | 66 | 16 | 48 | 200 | 2.23 | | |
| 76 | 91 | 16 | 48 | 350 | 3.22 | | |
| 102 | 120 | 16 | 48 | 500 | 4.80 | | |
| 127 | 145 | 16 | 48 | 600 | 5.54 | | |
| 152 | 174 | 16 | 48 | 800 | 9.02 | | |
| 203 | 225 | 16 | 48 | 1100 | 12.61 | | |

All Hose Assemblies compliant with Pressure Equipment Directive 2014/68/EU

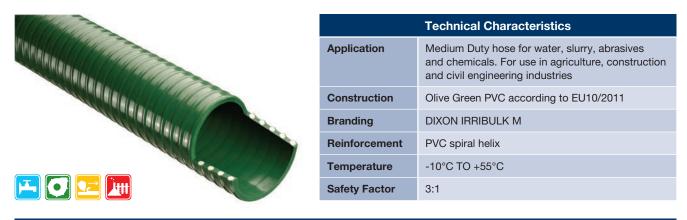


DELVAC - PVC Suction & Delivery Hose



| Sizes | | | | | | | | | |
|-------------|-------------|-------------------------------|-----------------------------|--------|-------------------------|--------------------|--|--|--|
| I.D (mm) | O.D (mm) | Max Working Pressure (Bar) | Min Burst Pressure (Bar) | Vacuum | Min Bend Radius (mm) | Weight (Kg/Mtr) | | | |
| 19 | 25 | 8 | 24 | 0.7 | 86 | 0.28 | | | |
| 25 | 32 | 6.5 | 19.5 | 0.7 | 114 | 0.33 | | | |
| 32 | 39 | 5.5 | 16.5 | 0.7 | 143 | 0.46 | | | |
| 38 | 45 | 4.5 | 13.5 | 0.7 | 171 | 0.55 | | | |
| 51 | 60 | 4.5 | 13.5 | 0.7 | 230 | 0.81 | | | |

IRRIBULK - PVC Suction & Delivery Hose



| Sizes | | | | | | | | |
|-------------|-------------|-------------------------------|-----------------------------|--------|-------------------------|--------------------|--|--|
| I.D (mm) | O.D (mm) | Max Working Pressure (Bar) | Min Burst Pressure (Bar) | Vacuum | Min Bend Radius (mm) | Weight (Kg/Mtr) | | |
| 25 | 32 | 8 | 24 | 0.78 | 57 | 0.36 | | |
| 32 | 39 | 7 | 21 | 0.78 | 72 | 0.46 | | |
| 38 | 46 | 6.3 | 19 | 0.78 | 86 | 0.57 | | |
| 51 | 60 | 5.3 | 16 | 0.78 | 114 | 0.83 | | |
| 63 | 73 | 5 | 15 | 0.78 | 143 | 1.05 | | |
| 76 | 86 | 4.3 | 13 | 0.78 | 171 | 1.47 | | |
| 102 | 113 | 4 | 12 | 0.78 | 284 | 2.17 | | |
| 152 | 166 | 3.3 | 10 | 0.6 | 401 | 4.22 | | |

All Hose Assemblies compliant with Pressure Equipment Directive 2014/68/EU

We reserve the right to change hose specifications without prior notice



SANB - Dixon San-Hygienic Brew Suction & Delivey Hose 10 bar



| | Technical Characteristics |
|---------------|---|
| Application | For the transfer of liquid food stuffs including fatty oils, alcohol and potable water |
| Cover | Red smooth cloth finish and resistant to vegetable oils and fats, abrasion, weather & ozone |
| Approvals | FDA 21 CFR 177.2600; BfR Recommendation XXI CAT 2 |
| Reinforcement | Synthetic plies, twin carbon steel helices |
| Lining | NBR white food quality |
| Temperature | From -20°C to +90°C |
| Safety Factor | 3:1 |

| Sizes | | | | | | | | |
|-------------|-------------|-------------------------------|-----------------------------|-------------------------|--------------------|--|--|--|
| I.D (mm) | O.D (mm) | Max Working Pressure (Bar) | Min Burst Pressure (Bar) | Min Bend Radius (mm) | Weight (Kg/Mtr) | | | |
| 19 | 31 | 10 | 30 | 95 | 0.72 | | | |
| 25 | 37 | 10 | 30 | 125 | 0.90 | | | |
| 32 | 44 | 10 | 30 | 150 | 1.01 | | | |
| 38 | 51 | 10 | 30 | 190 | 1.40 | | | |
| 51 | 64 | 10 | 30 | 255 | 1.80 | | | |
| 63 | 77 | 10 | 30 | 315 | 2.75 | | | |
| 76 | 92 | 10 | 30 | 380 | 3.56 | | | |
| 102 | 122 | 10 | 30 | 510 | 5.91 | | | |

SANF - Dixon San-Hygienic Food Suction & Delivey Hose 10 bar



| Technical Characteristics | | | | | | |
|---------------------------|--|--|--|--|--|--|
| Application | For the transfer of liquid food stuffs including fatty oils, alcohol and potable water | | | | | |
| Cover | Blue smooth cloth finish and resistant to vegetable oils and fats, abrasion, weather & ozone | | | | | |
| Approvals | FDA 21 CFR 177.2600; BfR Recommendation XXI CAT 2 | | | | | |
| Reinforcement | Synthetic plies, twin carbon steel helices | | | | | |
| Lining | NBR white food quality (FDA Specification) | | | | | |
| Temperature | From -20°C to +90°C (additional temp for CIP) | | | | | |
| Safety Factor | 3:1 | | | | | |

| Sizes | | | | | | | |
|-------------|-------------|-------------------------------|-----------------------------|-------------------------|--------------------|--|--|
| I.D (mm) | O.D (mm) | Max Working Pressure (Bar) | Min Burst Pressure (Bar) | Min Bend Radius (mm) | Weight (Kg/Mtr) | | |
| 19 | 31 | 10 | 30 | 95 | 0.72 | | |
| 25 | 37 | 10 | 30 | 125 | 0.90 | | |
| 32 | 44 | 10 | 30 | 150 | 1.01 | | |
| 38 | 51 | 10 | 30 | 190 | 1.40 | | |
| 51 | 64 | 10 | 30 | 255 | 1.80 | | |
| 63 | 77 | 10 | 30 | 315 | 2.75 | | |
| 76 | 92 | 10 | 30 | 380 | 3.56 | | |
| 102 | 122 | 10 | 30 | 510 | 5.91 | | |
| | | | | | | | |

All Hose Assemblies compliant with Pressure Equipment Directive 2014/68/EU




SAN-SIL USP FDA EU BIRIBUV

SANSIL - DIXON Silicone Suction & Delivery Hose

| | Technical Characteristics |
|---------------|--|
| Application | For use in Pharmaceutical, food & beverage applications in health and personal care industries |
| Cover | Translucent seamless extruded silicone, Platinum cured |
| Approvals | FDA 21 CFR 177.2600; USP CLASS VI |
| Reinforcement | Polyester fabrics, 316L stainless steel helix |
| Lining | FDA approved transparent seamless smooth silicone, Platinum cured |
| Temperature | From -40°C to +200°C |
| Safety Factor | 4:1 |

| Sizes | | | | | | | |
|-------------|-------------|-------------------------------|-----------------------------|-------------------------|--------------------|--|--|
| I.D (mm) | O.D (mm) | Max Working Pressure (Bar) | Min Burst Pressure (Bar) | Min Bend Radius (mm) | Weight (Kg/Mtr) | | |
| 13 | 25 | 10 | 40 | 45 | 0.39 | | |
| 19 | 31 | 10 | 40 | 65 | 0.63 | | |
| 25 | 38 | 10 | 40 | 80 | 0.84 | | |
| 32 | 44 | 10 | 40 | 120 | 0.99 | | |
| 38 | 51 | 10 | 40 | 150 | 1.38 | | |
| 51 | 63 | 10 | 40 | 180 | 1.87 | | |
| 63 | 76 | 7 | 28 | 220 | 2.23 | | |
| 76 | 89 | 4 | 16 | 250 | 2.98 | | |
| 102 | 114 | 3 | 12 | 360 | 3.99 | | |

DELIKATESSE - PVC Non Toxic Suction & Delivery Hose



| Sizes | | | | | | | |
|-------------|-------------|-------------------------------|-----------------------------|--------|-------------------------|--------------------|--|
| I.D (mm) | O.D (mm) | Max Working Pressure (Bar) | Min Burst Pressure (Bar) | Vacuum | Min Bend Radius (mm) | Weight (Kg/Mtr) | |
| 25 | 32 | 8 | 24 | 0.68 | 114 | 0.33 | |
| 32 | 39 | 7 | 21 | 0.68 | 143 | 0.46 | |
| 38 | 45 | 6.5 | 19.5 | 0.68 | 171 | 0.55 | |
| 51 | 60 | 6 | 18 | 0.68 | 230 | 0.81 | |
| 63 | 72 | 5 | 15 | 0.68 | 284 | 1.04 | |
| 76 | 86 | 4 | 12 | 0.68 | 342 | 1.38 | |
| | | | | | | | |

All Hose Assemblies compliant with Pressure Equipment Directive 2014/68/EU



PREMVIN - Food & Bulk PVC Suction & Delivery Hose



| | Technical Characteristics |
|---------------|--|
| Application | Food grade PVC hose for abrasive and non- abrasive solids or liquids including diluted chemicals |
| Construction | Clear food quality PVC according to EU10/2011 |
| Branding | DIXON PREMVIN SUCTION |
| Reinforcement | Spring steel |
| Temperature | -10°C TO +55°C |
| Safety Factor | 3:1 |

| | Sizes | | | | | | | |
|-------------|-------------|-------------------------------|-----------------------------|--------|-------------------------|--------------------|--|--|
| I.D (mm) | O.D (mm) | Max Working Pressure (Bar) | Min Burst Pressure (Bar) | Vacuum | Min Bend Radius (mm) | Weight (Kg/Mtr) | | |
| 13 | 19 | 12 | 36 | 0.88 | 26 | 0.21 | | |
| 16 | 22 | 10.5 | 33 | 0.88 | 32 | 0.25 | | |
| 19 | 26 | 11 | 33 | 0.88 | 38 | 0.33 | | |
| 25 | 33 | 10 | 33 | 0.88 | 50 | 0.52 | | |
| 32 | 40 | 9 | 30 | 0.88 | 80 | 0.66 | | |
| 38 | 47 | 9 | 30 | 0.88 | 95 | 0.80 | | |
| 51 | 62 | 7 | 27 | 0.88 | 128 | 1.30 | | |
| 63 | 74 | 6 | 24 | 0.88 | 158 | 1.80 | | |
| 76 | 90 | 4 | 15 | 0.88 | 190 | 2.30 | | |
| 102 | 118 | 3 | 9 | 0.88 | 255 | 3.70 | | |
| 127 | 143 | 3 | 9 | 0.88 | 381 | 4.70 | | |
| 152 | 170 | 2.5 | 7 | 0.88 | 456 | 6.90 | | |

BESPOKE & SPECIALIST HYGIENIC HOSES AVAILABLE ON REQUEST TO SUIT SPECIFIC APPLICATIONS

All Hose Assemblies compliant with Pressure Equipment Directive 2014/68/EU



BAKU - PVC Oil Suction & Delivery Hose



| Sizes | | | | | | | |
|-------------|-------------|-------------------------------|-----------------------------|--------|-------------------------|--------------------|--|
| I.D (mm) | O.D (mm) | Max Working Pressure (Bar) | Min Burst Pressure (Bar) | Vacuum | Min Bend Radius (mm) | Weight (Kg/Mtr) | |
| 25 | 34 | 9.3 | 27.9 | 0.88 | 113 | 0.49 | |
| 32 | 41 | 8 | 24 | 0.88 | 144 | 0.58 | |
| 38 | 47 | 8 | 24 | 0.88 | 171 | 0.68 | |
| 51 | 61 | 7.3 | 21.9 | 0.88 | 230 | 1.04 | |
| 63 | 74 | 6.7 | 20.1 | 0.88 | 284 | 1.36 | |
| 76 | 88 | 6 | 18 | 0.88 | 342 | 1.70 | |
| 102 | 116 | 4.7 | 14.1 | 0.88 | 459 | 2.62 | |
| 152 | 168 | 3.3 | 9.9 | 0.78 | 684 | 4.43 | |

A104 - Dixon Red Multi-Purpose Non-Conductive OGS Hose



| | Technical Characteristics |
|---------------|--|
| Application | Multi-Purpose hose for conveying a wide range of media inc. air, water, oil and other petroleum products used in steel mills, shipyards, foundries, auto plants and construction industries |
| Cover | Red smooth extruded, oil, abrasion, ozone and weather resistant NBR/SBR (Also available with black cover) |
| Branding | DIXON A104 Non Conductive Multipurpose 300 PSI WP SF 4:1 (Except *) |
| Reinforcement | High tensile strength textile plies |
| Lining | Black non-conductive NBR/SBR |
| Temperature | From -20°C to +100°C |
| Safety Factor | 4:1 |

| Sizes | | | | | | |
|-------------|-------------|-------------------------------|-----------------------------|-------------------------|--------------------|--|
| I.D (mm) | O.D (mm) | Max Working Pressure (Bar) | Min Burst Pressure (Bar) | Min Bend Radius (mm) | Weight (Kg/Mtr) | |
| 6 | 16 | 20 | 80 | 55 | 0.24 | |
| 8 | 18 | 20 | 80 | 73 | 0.25 | |
| 10 | 19 | 20 | 80 | 90 | 0.27 | |
| 13 | 22 | 20 | 80 | 115 | 0.38 | |
| 16 | 26 | 20 | 80 | 150 | 0.43 | |
| 19 | 30 | 20 | 80 | 175 | 0.63 | |
| 25 | 38 | 20 | 80 | 225 | 0.96 | |
| 32 | 45 | 17* | 68 | 320 | 1.24 | |
| 38 | 53 | 17* | 68 | 380 | 1.44 | |
| 51 | 67 | 14* | 56 | 500 | 1.50 | |

All Hose Assemblies compliant with Pressure Equipment Directive 2014/68/EU



A110 - Dixon Multi-Purpose Mineral Oil Hose 10 Bar

| DHOM | | Technical Characteristics |
|------------------------|---------------|---|
| ATTO MULTI-PURPOSE OIL | Application | Low pressure, electrically conductive fuel delivery hose for diesel, heating oils and petroleum including unleaded fuel for use across a variety of industries including automotive sector |
| AIR 10 BAR | Cover | Black smooth extruded, oil, abrasion, ozone and weather resistant NBR/SBR |
| | Branding | DIXON LOGO, A110 MULTI-PURPOSE MINERAL OIL 10 BAR SF 4:1 |
| | Reinforcement | High tensile strength textile plies |
| | Lining | Black non-conductive NBR |
| | Temperature | From -40°C to +100°C |
| | Safety Factor | 4:1 |
| | Sizes | |

| Sizes | | | | | | | |
|-------------|-------------|-------------------------------|-----------------------------|-------------------------|--------------------|--|--|
| I.D (mm) | O.D (mm) | Max Working Pressure (Bar) | Min Burst Pressure (Bar) | Min Bend Radius (mm) | Weight (Kg/Mtr) | | |
| 5 | 12 | 10 | 40 | 40 | 0.10 | | |
| 6 | 12 | 10 | 40 | 45 | 0.15 | | |
| 8 | 14 | 10 | 40 | 55 | 0.12 | | |
| 10 | 17 | 10 | 40 | 60 | 0.17 | | |
| 13 | 20 | 10 | 40 | 80 | 0.24 | | |
| 16 | 24 | 10 | 40 | 100 | 0.33 | | |
| 19 | 28 | 10 | 40 | 120 | 0.43 | | |
| 25 | 35 | 10 | 40 | 150 | 0.62 | | |
| | | | | | | | |

A125 - Dixon Multi-Purpose Mineral Oil & Air Hose 25 Bar

| | | Technical Characteristics |
|---|---------------|--|
| | Application | Medium pressure, electrically conductive fuel delivery hose for diesel, heating oils and petroleum including unleaded fuel for use across a variety of industries including automotive sector |
| | Cover | Black smooth extruded, oil, abrasion, ozone and weather resistant NBR/SBR |
| | Branding | DIXON LOGO, A125 MULTI-PURPOSE MINERAL OIL AIR 25 BAR 3:1 |
| Ò | Reinforcement | High tensile strength textile plies |
| | Lining | Black non-conductive NBR |
| | Temperature | From -40°C to +80°C |
| | Safety Factor | 3:1 |

Sizes I.D O.D Max Working Min Burst **Min Bend Radius** Weight Pressure (Bar) (Kg/Mtr) (mm) (mm) Pressure (Bar) (mm) 6 14 25 75 40 0.17 25 75 50 8 16 0.19 10 18 25 75 60 0.23 13 21 25 75 80 0.28 16 25 25 75 100 0.38 19 29 25 75 120 0.50 25 36 25 75 150 0.73

All Hose Assemblies compliant with Pressure Equipment Directive 2014/68/EU

We reserve the right to change hose specifications without prior notice



TXON A 125 MUL TI-PURPOSE OIL AIR 25 BAR

A420 - Dixon Tanker Reeling Hose 17 Bar

| day. | Technical Characteristics | | | |
|---|---------------------------|---|--|--|
| AND TAKEN TAKEN AND AND | Application | Petroleum tanker delivery hose specifically designed for use on reels. Suitable for oil, diesel, domestic fuels and petrol including unleaded | | |
| The second se | Cover | Red smooth extruded, oil, abrasion, ozone and weather resistant | | |
| | Branding | DIXON A420 TANKER REELING HOSE 17 BAR | | |
| | Reinforcement | 2 x high strength textile yarn, 2 x copper braided anti-static wires | | |
| | Lining | Black smooth NBR, suitable for diesel, domestic fuels including unleaded petrol | | |
| | Temperature | -20°C to +70°C | | |
| | Safety Factor | 3:1 | | |

| Sizes | | | | | | |
|---|----|----|----|-----|------|--|
| I.DO.DMax WorkingMin BurstMin Bend RadiusWeight(mm)(mm)Pressure (Bar)Pressure (Bar)(mm)(Kg/Mtr) | | | | | | |
| 35 | 49 | 17 | 51 | 210 | 1.40 | |
| 38 | 52 | 17 | 51 | 230 | 1.60 | |

A430 - Dixon Oil Suction & Delivery Hose 10 Bar



| Sizes | | | | | | | |
|-------------|-------------|-------------------------------|-----------------------------|-------------------------|--------------------|--|--|
| I.D (mm) | O.D (mm) | Max Working Pressure (Bar) | Min Burst Pressure (Bar) | Min Bend Radius (mm) | Weight (Kg/Mtr) | | |
| 25 | 35 | 10 | 30 | 178 | 0.70 | | |
| 32 | 42 | 10 | 30 | 224 | 0.80 | | |
| 38 | 47 | 10 | 30 | 266 | 0.90 | | |
| 51 | 62 | 10 | 30 | 357 | 1.60 | | |
| 63 | 74 | 10 | 30 | 441 | 1.90 | | |
| 76 | 88 | 10 | 30 | 530 | 2.50 | | |
| 102 | 114 | 10 | 30 | 714 | 3.80 | | |
| 152 | 172 | 10 | 30 | 1064 | 9.50 | | |
| | | | | | | | |

All Hose Assemblies compliant with Pressure Equipment Directive 2014/68/EU



A460 - Dixon Oil Suction & Delivery Hose 20 Bar



| Sizes | | | | | |
|-------------|-------------|-------------------------------|-----------------------------|-------------------------|--------------------|
| I.D (mm) | O.D (mm) | Max Working Pressure (Bar) | Min Burst Pressure (Bar) | Min Bend Radius (mm) | Weight (Kg/Mtr) |
| 51 | 65 | 20 | 60 | 255 | 2.08 |
| 76 | 93 | 20 | 60 | 375 | 3.72 |
| 102 | 123 | 20 | 60 | 510 | 6.10 |
| 152 | 176 | 20 | 60 | 760 | 11.02 |

A400EU - Dixon Oil, Mud & Sea Water Suction & Delivery Hose 20 Bar



| | Technical Characteristics | | | | | |
|---------------|--|--|--|--|--|--|
| Application | Extra heavy duty hose for arduous applications including tanker loading and unloading, offshore and onshore and petrochemical plants | | | | | |
| Cover | Black mandrel wrap, hydrocarbon, mud, sea water, abrasion, ozone and weather resistant CR | | | | | |
| Branding | DIXON LOGO, BULKSTREAM A400EU OIL MUD SEA WATER S & D 20 BAR S:F 4:1 VAC 0.9 BAR | | | | | |
| Reinforcement | Multi layer high tensile strength textile plies, steel helix wire and antistatic wires | | | | | |
| Lining | Black oil, mud, sea water resistant NBR suitable for 50% aromatic hydrocarbons | | | | | |
| Temperature | From -30°C to +90°C. | | | | | |
| Safety Factor | 4:1 | | | | | |
| | | | | | | |



| Sizes | | | | | |
|-------------|-------------|-------------------------------|-----------------------------|-------------------------|--------------------|
| I.D (mm) | O.D (mm) | Max Working Pressure (Bar) | Min Burst Pressure (Bar) | Min Bend Radius (mm) | Weight (Kg/Mtr) |
| 76 | 94 | 20 | 80 | 380 | 3.90 |
| 102 | 126 | 20 | 80 | 510 | 6.90 |
| 152 | 181 | 20 | 80 | 760 | 12.80 |
| 203 | 235 | 20 | 80 | 1220 | 19.30 |

All Hose Assemblies compliant with Pressure Equipment Directive 2014/68/EU



A410 - Dixon UHMWPE Chemical Suction & Delivery Hose 10 Bar

| 213 Ch | Technical Characteristics | | |
|---|---------------------------|--|--|
| AND CHEMICAL SK | Application | Used for a wide range of chemicals including acids and alkalines within plants and on road tankers | |
| ANTO CHEMICAL SEO UMANYEE 10 EAR SE # 1 | Cover | Blue EPDM rubber ozone and weather resistant | |
| | Branding | DIXON LOGO, A410 Chemical S&D UHMWPE | |
| | Reinforcement | High tensile strength textile ply, twin carbon steel wire helix, copper braided anti-static wire | |
| | Lining | Ultra High Molecular Weight Polyethylene | |
| | Temperature | From -30°C to +100°C (Subject to chemical compatibility), +130°C for intermittent sterilization | |
| | Safety Factor | 4:1 | |
| | | | |

| Sizes | | | | | |
|-------------|-------------|-------------------------------|-----------------------------|-------------------------|--------------------|
| I.D (mm) | O.D (mm) | Max Working Pressure (Bar) | Min Burst Pressure (Bar) | Min Bend Radius (mm) | Weight (Kg/Mtr) |
| 19 | 31 | 10 | 40 | 125 | 0.68 |
| 25 | 37 | 10 | 40 | 150 | 0.85 |
| 32 | 44 | 10 | 40 | 175 | 1.05 |
| 38 | 51 | 10 | 40 | 225 | 1.20 |
| 51 | 66 | 10 | 40 | 275 | 1.78 |
| 63 | 77 | 10 | 40 | 300 | 2.50 |
| 76 | 92 | 10 | 40 | 350 | 2.95 |
| 102 | 120 | 10 | 40 | 450 | 4.11 |

A416 - Dixon UHMWPE Chemical Suction & Delivery Hose 16 Bar

| ALL DA | Technical Characteristics | | |
|-------------------------------------|---------------------------|---|--|
| LASIS FOA CHEMICAL SED UHAMPEIS BAS | Application | FDA approved hose used for a wide range of chemicals including acids and alkaline within plants, on road tankers and water utility industries | |
| | Cover | Blue EPDM rubber ozone and weather resistant | |
| | Branding | DIXON LOGO, A416 FDA Chemical S&D UHMWPE | |
| | Reinforcement | High tensile strength textile ply, twin carbon steel wire helix, copper braided anti-static wire | |
| | Lining | Food Quality (FDA Specification) conductive Ultra High Molecular Weight Polyethylene | |
| | Temperature | From -30°C to +100°C (Subject to chemical compatibility), +130°C for intermittent sterilization | |
| | Safety Factor | 3:1 | |

| Sizes | | | | | |
|-------------|-------------|-------------------------------|-----------------------------|-------------------------|--------------------|
| I.D (mm) | O.D (mm) | Max Working Pressure (Bar) | Min Burst Pressure (Bar) | Min Bend Radius (mm) | Weight (Kg/Mtr) |
| 19 | 31 | 16 | 48 | 125 | 0.68 |
| 25 | 37 | 16 | 48 | 150 | 0.85 |
| 32 | 44 | 16 | 48 | 175 | 1.05 |
| 38 | 51 | 16 | 48 | 225 | 1.20 |
| 51 | 66 | 16 | 48 | 275 | 1.78 |
| 63 | 77 | 16 | 48 | 300 | 2.50 |
| 76 | 92 | 16 | 48 | 350 | 2.95 |
| 102 | 120 | 16 | 48 | 450 | 4.11 |
| | | | | | |

All Hose Assemblies compliant with Pressure Equipment Directive 2014/68/EU



A901GG - Dixon Oil Composite Hose 14 Bar



| | Technical Characteristics |
|--------------------------|--|
| Application | Highly flexible oil transfer hose for use on road tankers, petrochemical refinery and environmental service applications |
| Cover | Black weatherproof UV, ozone and abrasion resistant PVC and galvanised carbon steel external wire |
| Branding | DIXON LOGO DIXOIL TYPE 3 EN13765:2015 14 BAR 80°C |
| Reinforcement/ Lining | Galvanised carbon steel internal wire, polypropylene, polyethylene & polyester films and polypropylene fabrics |
| Electrical Resistance | >10 Ohms per metre according to BS5842 |
| Temperature | -30°C TO +80°C |
| Safety Factor | 4:1 |

| | | Sizes | | |
|----------------------|-------------------------------|-----------------------------|-------------------------|--------------------|
| Nominal Bore (mm) | Max Working Pressure (Bar) | Min Burst Pressure (Bar) | Min Bend Radius (mm) | Weight (Kg/Mtr) |
| 25 | 14 | 56 | 75 | 0.80 |
| 32 | 14 | 56 | 80 | 1.00 |
| 40 | 14 | 56 | 85 | 1.40 |
| 50 | 14 | 56 | 125 | 2.00 |
| 65 | 14 | 56 | 150 | 2.80 |
| 75 | 14 | 56 | 175 | 3.50 |
| 100 | 14 | 56 | 250 | 4.80 |
| | | | | |

A901AG - Dixon Vapour Recovery Composite Hose 14 Bar



| | Technical Characteristics |
|--------------------------|---|
| Application | Highly flexible VRH oil composite hose for use on petrol forecourts and petrochemical refineries |
| Cover | Orange weatherproof UV, ozone and abrasion resistant PVC and galvanised carbon steel external wire |
| Branding | DIXON LOGO DIXOIL TYPE 3 EN13765:2015 14 BAR 80°C |
| Reinforcement/ Lining | Aluminium internal wire, with polypropylene, polyethylene films and fabrics |
| Electrical Resistance | >10 Ohms per metre according to BS5842 |
| Temperature | -30°C TO +80°C |
| Safety Factor | 4:1 |



| | | Sizes | | |
|----------------------|-------------------------------|-----------------------------|-------------------------|--------------------|
| Nominal Bore (mm) | Max Working Pressure (Bar) | Min Burst Pressure (Bar) | Min Bend Radius (mm) | Weight (Kg/Mtr) |
| 75 | 14 | 56 | 185 | 2.10 |
| 100 | 14 | 56 | 275 | 2.90 |

All Hose Assemblies compliant with Pressure Equipment Directive 2014/68/EU



A906PG - Dixon Chemical Composite Hose 14 Bar

| 1 1 miles | | Technical Characteristics |
|-----------|--------------------------|---|
| | Application | Highly flexible hose for petrochemical plants and road tankers |
| | Cover | Grey weatherproof UV, ozone and abrasion resistant PVC and galvanised carbon steel external wire |
| | Branding | DIXON LOGO DIXCHEM TYPE 3 EN13765:2015 14 BAR 80°C |
| | Reinforcement/ Lining | Polypropylene coated galvanised carbon steel internal wire with polypropylene, polyethylene films and fabrics |
| | Electrical Resistance | >10 Ohms per metre according to BS5842 |
| | Temperature | -30°C TO +80°C |
| | Safety Factor | 4:1 |

Please Note: Stainless inner and outer wire option available upon request (A906PS)

| | | Sizes | | |
|----------------------|-------------------------------|-----------------------------|-------------------------|--------------------|
| Nominal Bore (mm) | Max Working Pressure (Bar) | Min Burst Pressure (Bar) | Min Bend Radius (mm) | Weight (Kg/Mtr) |
| 25 | 14 | 56 | 75 | 0.80 |
| 32 | 14 | 56 | 80 | 1.00 |
| 40 | 14 | 56 | 85 | 1.40 |
| 50 | 14 | 56 | 125 | 2.00 |
| 65 | 14 | 56 | 150 | 2.80 |
| 75 | 14 | 56 | 175 | 3.50 |
| 100 | 14 | 56 | 250 | 4.80 |

A911SG - Dixon PTFE Chemical Composite Hose 14 Bar



| | Technical Characteristics |
|---------------------------|---|
| Application | PTFE lined hose designed for use on plant and road tankers with a wide range of aggressive chemicals or foods |
| Cover | Red weatherproof UV, ozone and abrasion resistant PVC and galvanised carbon steel external wire |
| Branding | DIXON LOGO PTFE TYPE 3 EN13765:2015 14 BAR 120°C |
| Reinforcement / Lining | Stainless steel internal wire, PTFE lined with polypropylene, polyethylene films and fabrics |
| Electrical Resistance | >10 Ohms per metre according to BS5842 |
| Temperature | -30°C TO +120°C |
| Safety Factor | 4:1 |

Please Note: Stainless inner and outer wire option available upon request (A911SS)

| | | Sizes | | |
|----------------------|-------------------------------|-----------------------------|-------------------------|--------------------|
| Nominal Bore (mm) | Max Working Pressure (Bar) | Min Burst Pressure (Bar) | Min Bend Radius (mm) | Weight (Kg/Mtr) |
| 25 | 14 | 56 | 75 | 0.80 |
| 32 | 14 | 56 | 80 | 1.00 |
| 40 | 14 | 56 | 85 | 1.40 |
| 50 | 14 | 56 | 125 | 2.00 |
| 65 | 14 | 56 | 150 | 2.80 |
| 75 | 14 | 56 | 175 | 3.50 |
| 100 | 14 | 56 | 250 | 4.80 |
| | | | | |

All Hose Assemblies compliant with Pressure Equipment Directive 2014/68/EU



A230 - Dixon High Pressure Red Saturated Steam Hose 18 Bar



| | Technical Characteristics |
|---------------|--|
| Application | High pressure saturated steam hose for high temperatures. Used in petrochemical plants/ refineries for maintenance and pipe insulation |
| Cover | Red mandrel wrap, ozone and weather resistant pin pricked EPDM. (Also available in black) |
| Branding | DIXON LOGO, A230 SUPER STEAM 18 BAR - SF 10:1 BS5342 A2 1985 (Black Stripe) |
| Reinforcement | 2 ply multi stranded high tensile strength steel wires |
| Lining | Black EPDM |
| Temperature | From -40°C to +210°C. Intermittent 232°C |
| Safety Factor | 10:1 |

| | Sizes | | | | |
|-------------|-------------|-------------------------------|-----------------------------|-------------------------|--------------------|
| I.D (mm) | O.D (mm) | Max Working Pressure (Bar) | Min Burst Pressure (Bar) | Min Bend Radius (mm) | Weight (Kg/Mtr) |
| 13 | 25 | 18 | 180 | 130 | 0.53 |
| 19 | 32 | 18 | 180 | 190 | 0.76 |
| 25 | 38 | 18 | 180 | 250 | 1.00 |
| 32 | 46 | 18 | 180 | 320 | 1.30 |
| 38 | 54 | 18 | 180 | 380 | 1.65 |
| 51 | 67 | 18 | 180 | 500 | 2.20 |

A235BK - Dixon Black Saturated Steam Hose 7 Bar



| | Technical Characteristics |
|---------------|---|
| Application | Saturated steam hose for high temperatures. Used in petrochemical plants/refineries for maintenance and pipe insulation |
| Cover | Black mandrel wrap, ozone and weather resistant pin pricked EPDM |
| Branding | DIXON LOGO, A235 Saturated Steam 7 BAR SF 10:1 170 deg C BS5122 A2 |
| Reinforcement | High tensile strength textile plies |
| Lining | Black EPDM |
| Temperature | From -20°C to +170°C |
| Safety Factor | 10:1 |

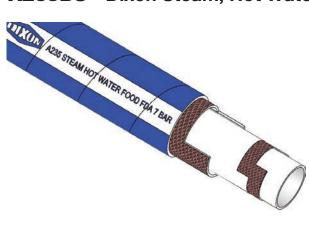
| Sizes | | | | | |
|-------------|-------------|-------------------------------|-----------------------------|-------------------------|--------------------|
| I.D (mm) | O.D (mm) | Max Working Pressure (Bar) | Min Burst Pressure (Bar) | Min Bend Radius (mm) | Weight (Kg/Mtr) |
| 13 | 25 | 7 | 70 | 91 | 0.40 |
| 19 | 32 | 7 | 70 | 133 | 0.60 |
| 25 | 40 | 7 | 70 | 175 | 0.80 |

STEAM IS DANGEROUS. WE STRONGLY RECOMMEND THE USE OF GENUINE DIXON BOSS STEAM COUPLINGS AND CLAMPS. ONLY HOSE FITTINGS, CLAMPS AND ACCESSORIES APPROVED FOR STEAM SERVICE SHOULD BE USED.

All Hose Assemblies compliant with Pressure Equipment Directive 2014/68/EU

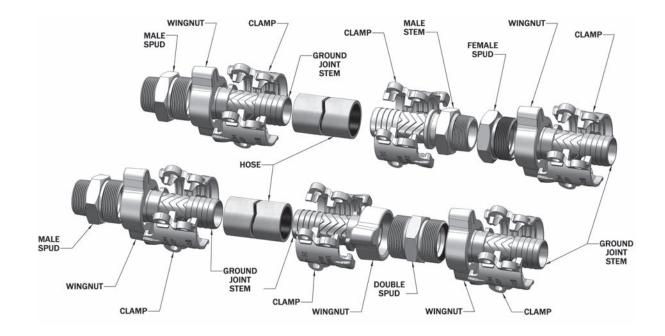


A235BU - Dixon Steam, Hot Water & Food Hose 7 Bar



| | Technical Characteristics |
|---------------|---|
| Application | Multi-purpose steam, hot water and food hose. Used in food & beverage industry |
| Cover | Blue mandrel wrap, ozone and weather resistant pin pricked EPDM |
| Branding | DIXON LOGO, A235 STEAM HOT WATER FOOD FDA 7 BAR |
| Reinforcement | High tensile strength textile plies |
| Lining | White food grade EPDM rubber FDA approved compounds |
| Temperature | From -20°C to +170°C (STEAM) +95°C (HOT WATER) |
| Safety Factor | 10:1 |

| | | Siz | es | | |
|-------------|-------------|-------------------------------|-----------------------------|-------------------------|--------------------|
| I.D (mm) | O.D (mm) | Max Working Pressure (Bar) | Min Burst Pressure (Bar) | Min Bend Radius (mm) | Weight (Kg/Mtr) |
| 13 | 24 | 7 | 70 | 91 | 0.40 |
| 16 | 28 | 7 | 70 | 112 | 0.50 |
| 19 | 32 | 7 | 70 | 133 | 0.60 |
| 25 | 39 | 7 | 70 | 175 | 0.80 |



STEAM IS DANGEROUS. WE STRONGLY RECOMMEND THE USE OF GENUINE DIXON BOSS STEAM COUPLINGS AND CLAMPS. ONLY HOSE FITTINGS, CLAMPS AND ACCESSORIES APPROVED FOR STEAM SERVICE SHOULD BE USED.

All Hose Assemblies compliant with Pressure Equipment Directive 2014/68/EU



A361 - Dixon Bulk Material Suction & Delivey Hose 10 bar

| 20 | Technical Characteristics | | |
|------------------|---------------------------|---|--|
| A381 BULK MAT | Application | Heavy duty hose for use in mining, construction, civil engineering, foundries and bulk transportation | |
| TERIAL SED HOSES | Cover | Black abrasion, weather & ozone resistant synthetic rubber | |
| | Branding | DIXON LOGO, A361 BULK MATERIAL S & D HOSE 10 BAR | |
| | Reinforcement | High tensile strength textile plies, steel helix and anti-static wires | |
| | Lining | Black anti-static natural rubber | |
| | Temperature | From -40°C to +70°C | |
| | Safety Factor | 3:1 | |

| | | Siz | es | | |
|-------------|-------------|-------------------------------|-----------------------------|-------------------------|--------------------|
| I.D (mm) | O.D (mm) | Max Working Pressure (Bar) | Min Burst Pressure (Bar) | Min Bend Radius (mm) | Weight (Kg/Mtr) |
| 76 | 92 | 10 | 30 | 380 | 3.76 |
| 102 | 120 | 10 | 30 | 550 | 4.55 |

PREMFLEX - MDSE Chemical & Abrasion PVC Suction & Delivery Hose



| | Technical Characteristics | | |
|---------------|--|--|--|
| Application | Suitable for most suction and delivery applications for conveying chemical solutions, abrasive slurries and solids | | |
| Construction | Grey PVC according to EU10/2011 | | |
| Branding | DIXON PREMFLEX | | |
| Reinforcement | PVC spiral helix | | |
| Temperature | -10°C TO +55°C | | |
| Safety Factor | 3:1 | | |

| | Sizes | | | | | | | |
|-------------|-------------|-------------------------------|-----------------------------|--------|-------------------------|--------------------|--|--|
| I.D (mm) | O.D (mm) | Max Working Pressure (Bar) | Min Burst Pressure (Bar) | Vacuum | Min Bend Radius (mm) | Weight (Kg/Mtr) | | |
| 38 | 49 | 5.3 | 16 | 0.9 | 152 | 0.70 | | |
| 51 | 65 | 5 | 15 | 0.9 | 204 | 1.05 | | |
| 63 | 76 | 4.7 | 14 | 0.9 | 252 | 1.39 | | |
| 76 | 92 | 4.3 | 13 | 0.9 | 304 | 1.70 | | |
| 102 | 120 | 4 | 12 | 0.9 | 408 | 2.70 | | |
| 127 | 145 | 3.3 | 10 | 0.9 | 508 | 3.90 | | |
| 152 | 171 | 3.3 | 10 | 0.9 | 608 | 5.00 | | |
| | | | | | | | | |

All Hose Assemblies compliant with Pressure Equipment Directive 2014/68/EU

We reserve the right to change hose specifications without prior notice



Metallic Hose







| | Technical Characteristics |
|----------------------|---|
| Application | Versatile robust hose suited to high pressure, high temperature and corrosive applications, flexible metal hoses can accommodate angular movements, temperature expansion, vibration and misalignment. Dixon offers a variety of metallic hose options suited to individual applications including steam, compressed air, petrochemical and vacuum |
| Description | Corrugated flexible metal hose assembly meeting the requirements of class 1 of the EN ISO 10380 standard |
| Hose Material | AISI 316L or AISI 321 stainless steel & exotics |
| Braid Material | AISI 304 |
| Bore Size Range | 6mm to 300mm |
| Temperature Range | -200°C to 650°C |
| Available Options | Convoluted Core Only Single, Double or Triple Braid HP & THP High Pressure A range of standard and close pitch constructions Radiograph, NDT or Dyepen |

| Adflex Commercial Grade Metallic Hose | | | | | | | |
|---------------------------------------|---------------|------------|----------------|----------------|----------------------------|--------------|--|
| | Maximum | 0.D (mm) | Dynamic Bend | Static Bend | Max Working Pressure (Bar) | | |
| Nominal I.D | Without Braid | With Braid | Radius (mm) | Radius (mm) | No Braid | Single Braid | |
| DN 6 | 12.2 | 13.4 | 100 | 25 | 4 | 100 | |
| DN 10 | 15.8 | 17.0 | 150 | 40 | 4 | 90 | |
| DN 12 | 17.5 | 18.7 | 200 | 50 | 3 | 80 | |
| DN 15 | 22 | 23.2 | 200 | 50 | 2 | 64 | |
| DN 20 | 26.3 | 27.5 | 200 | 70 | 2 | 64 | |
| DN 25 | 33.8 | 35.3 | 200 | 90 | 2.0 | 50 | |
| DN 32 | 42 | 43.6 | 250 | 110 | 1.5 | 40 | |
| DN 40 | 51.6 | 53.2 | 250 | 130 | 1.5 | 30 | |
| DN 50 | 61.7 | 63.3 | 350 | 175 | 1.0 | 28 | |
| DN 65 | 77 | 79.0 | 410 | 200 | 1.0 | 24 | |
| DN 80 | 91 | 93.0 | 450 | 205 | 1.0 | 18 | |
| DN 100 | 117.5 | 119.5 | 560 | 230 | 0.8 | 16 | |
| DN 125 | 149 | 151 | 660 | 280 | 0.6 | 12 | |
| DN 150 | 178 | 180 | 815 | 320 | 0.6 | 10 | |
| DN 200 | 228 | 230.4 | 1015 | 435 | 0.5 | 8 | |
| DN 250 | 278 | 280.4 | 1220 | 560 | 0.5 | 6 | |
| DN 300 | 333 | 335.8 | 1420 | 660 | 0.3 | 5 | |
| DN 300 | 336 | 339 | 1525 | 725 | 0.1 | 6 | |

Note: Dimension tolerances meeting the requirements of class 1 of the EN ISO 10380 standard applies. De-rating factors will apply for elevated temperature applications, refer to the technical section or call Dixon for further information.

All Hose Assemblies compliant with Pressure Equipment Directive 2014/68/EU

We reserve the right to change hose specifications without prior notice



Metallic Hose (continued)

| | Suparflex Standard Pitch Metallic Hose | | | | | | | | | | | | |
|---------|--|-----------------|-----------------|-----------------|--------------------------|-----------------|-----------------|-----------------|-----------------|-----------------|----------------------------|-----------------|--|
| Nominal | Max | imum O.D (| (mm) | Dynamic | Dynamic Bend Radius (mm) | | | Bend Radiu | ıs (mm) | Max Wor | Max Working Pressure (Bar) | | |
| I.D | Single Braid | Double Braid | Triple Braid | Single Braid | Double Braid | Triple Braid | Single Braid | Double Braid | Triple Braid | Single Braid | Double Braid | Triple Braid | |
| DN 6 | 9.8 | 11.4 | 13 | - | 110 | 140 | 10 | 23 | 25 | 18 | 140 | 145 | |
| DN 8 | 13.6 | 15.2 | 16.8 | - | 130 | 130 | 14 | 28 | 32 | 14 | 115 | 121 | |
| DN 10 | 16.2 | 17.8 | 19.4 | - | 150 | 150 | 16 | 32 | 38 | 10 | 90 | 105 | |
| DN 12 | 18.6 | 17.8 | 19.4 | - | 165 | 165 | 24 | 39 | 45 | 12 | 80 | 97 | |
| DN 15 | 22.5 | 24.1 | 25.7 | - | 195 | 195 | 29 | 50 | 58 | 7.5 | 63 | 77 | |
| DN 20 | 28.3 | 29.9 | 31.5 | - | 225 | 225 | 35 | 60 | 70 | 4.3 | 50 | 68 | |
| DN 25 | 34.8 | 36.4 | 38 | - | 260 | 260 | 42 | 73 | 85 | 3 | 40 | 55 | |
| DN 32 | 43.3 | 45.4 | 47.4 | - | 300 | 300 | 51 | 90 | 105 | 3.3 | 40 | 55 | |
| DN 40 | 52.4 | 54.4 | 56.4 | - | 340 | 340 | 61 | 115 | 130 | 2.2 | 32 | 44 | |
| DN 50 | 64.8 | 67.3 | 69.8 | - | 390 | 390 | 73 | 140 | 160 | 2.1 | 32 | 45 | |
| DN 65 | 80.9 | 83.4 | 85.9 | - | 460 | 460 | 89 | 175 | 200 | 1.3 | 25 | 38 | |
| DN 80 | 99.6 | 102.6 | 105.6 | - | 660 | 660 | 108 | 240 | 240 | 1.4 | 23 | 38 | |
| DN 100 | 126.5 | 129.5 | 132.5 | - | 750 | 750 | 126 | 290 | 290 | 0.5 | 15 | 25 | |
| DN 125 | 152 | 155 | - | - | 1000 | - | 147 | 340 | - | 0.4 | 13 | - | |
| DN 150 | 174 | 177 | - | - | 1250 | - | 169 | 390 | - | 0.3 | 11 | - | |

Note: Dimension tolerances meeting the requirements of class 1 of the EN ISO 10380 standard applies. De-rating factors will apply for elevated temperature applications, refer to the technical section or call Dixon for further information.

| | Hyparflex Close Pitch Metallic Hose | | | | | | | | | | | |
|---------|-------------------------------------|-----------------|-----------------|-----------------|--------------------------|-----------------|-----------------|-----------------|-----------------|----------------------------|-----------------|-----------------|
| Nominal | Max | imum O.D (| (mm) | Dynamic | Dynamic Bend Radius (mm) | | | Bend Radiu | ıs (mm) | Max Working Pressure (Bar) | | |
| I.D | Single Braid | Double Braid | Triple Braid | Single Braid | Double Braid | Triple Braid | Single Braid | Double Braid | Triple Braid | Single Braid | Double Braid | Triple Braid |
| DN 6 | 9.8 | 11.4 | 13 | - | 110 | 140 | 9 | 20 | 25 | 18 | 150 | 175 |
| DN 8 | 13.6 | 15.2 | 16.8 | - | 130 | 130 | 12 | 20 | 32 | 9 | 115 | 158 |
| DN 10 | 16.2 | 17.8 | 19.4 | - | 150 | 150 | 14 | 20 | 38 | 6 | 115 | 135 |
| DN 12 | 18.6 | 20.2 | 21.8 | - | 124 | 124 | 21 | 25 | 45 | 6 | 80 | 125 |
| DN 15 | 22.5 | 24.1 | 25.7 | - | 164 | 164 | 26 | 32 | 58 | 3 | 63 | 97 |
| DN 20 | 28.3 | 29.9 | 31.5 | - | 169 | 169 | 32 | 38 | 70 | 2.2 | 55 | 77 |
| DN 25 | 34.8 | 36.4 | 38 | - | 195 | 195 | 37 | 45 | 85 | 1.8 | 40 | 62 |
| DN 32 | 43.4 | 45.4 | 47.4 | - | 225 | 225 | 46 | 58 | 105 | 1.6 | 40 | 58 |
| DN 40 | 52.4 | 54.4 | 56.4 | - | 255 | 255 | 55 | 70 | 113 | 1.2 | 32 | 44 |
| DN 50 | 64.8 | 67.3 | 69.8 | - | 293 | 293 | 65 | 85 | 136 | 1 | 32 | 47 |
| DN 65 | 80.9 | 83.4 | 85.9 | - | 345 | 345 | 80 | 105 | 171 | 0.5 | 25 | 41 |
| DN 80 | 99.6 | 102.6 | 105.6 | - | 495 | 495 | 97 | 180 | 224 | 0.7 | 23 | 40 |
| DN 100 | 126.5 | 129.5 | 132.5 | - | 563 | 563 | 113 | 218 | 276 | 0.4 | 15 | 27 |
| DN 125 | 152 | 155 | - | - | 1000 | - | 132 | 255 | - | 0.25 | 13 | - |
| DN 150 | 174 | 177 | - | - | 1250 | - | 152 | 290 | - | 0.2 | 11 | - |

Note: Dimension tolerances meeting the requirements of class 1 of the EN ISO 10380 standard applies. De-rating factors will apply for elevated temperature applications, refer to the technical section or call Dixon for further information.

All Hose Assemblies compliant with Pressure Equipment Directive 2014/68/EU



| | HP/THP High Pressure Metallic Hose | | | | | | | |
|-------------|------------------------------------|--------------|--------------|--------------------|----------------------------|--------------|--|--|
| Nominal I.D | Maximum | O.d (Mm) | Dynamic Bend | Static Bend Radius | Max Working Pressure (Bar) | | | |
| Nominal I.D | Single Braid | Double Braid | Radius (mm) | (mm) | Single Braid | Double Braid | | |
| DN 6 | 11.4 | 13 | 110 | 25 | 180 | 255 | | |
| DN 10 | 17.8 | 19.4 | 150 | 38 | 145 | 195 | | |
| DN 12 | 20.2 | 21.8 | 165 | 45 | 140 | 185 | | |
| DN 20 | 29.1 | 30.7 | 225 | 70 | 85 | 125 | | |
| DN 25 | 38 | 40 | 215/ 260 | 85 | 78 | 124 | | |
| DN 32 | 46.5 | 49 | 300 | 105 | 65 | 115 | | |
| DN 40 | 54.9 | 57.4 | 280/ 340 | 130 | 61 | 90 | | |
| DN 50 | 67.3 | 69.8 | 390 | 160 | 55 | 78 | | |
| DN 65 | 83.9 | 86.9 | 460 | 200 | 52 | 75 | | |
| DN 80 | 99 | 102 | 660 | 240 | 25 | 50 | | |
| DN 100 | 129.5 | 132.5 | 750 | 290 | 24 | 45 | | |
| DN 125 | 155 | 158 | 1000 | 350 | 20 | 38 | | |
| DN 150 | 185 | 188 | 1250/ 1550 | 400 | 27 | 34 | | |
| DN 200 | 246 | 253.5 | 1600/ 2000 | 520 | 27 | 30 | | |

Note: Dimension tolerances meeting the requirements of class 1 of the EN ISO 10380 standard applies. De-rating factors will apply for elevated temperature applications, refer to the technical section or call Dixon for further information.

All Hose Assemblies compliant with Pressure Equipment Directive 2014/68/EU

We reserve the right to change hose specifications without prior notice



PTFE Hose



| | Technical Characteristics |
|----------------------|---|
| Application | Inert to practically all commercial chemicals, acids, solvents and hydraulic fluids, these assemblies absorb no moisture and have low volumetric expansion. Easy to clean and sterilise. Particularly suited to arduous flexing over an extended temperature range. Pharmaceutical and food processing industries - does not contaminate the media being passed through the hose. Tasteless and odourless |
| Available Options | Bounce Ring Protectors and Spiral Guards Specialist requirements such as heat traced and duplex assemblies Antistatic liners are available for when electrically resistive fluids are being transferred at high flow rates |

Smoothbore - Stainless Steel Braid



| | Technical Characteristics |
|----------------------|---------------------------|
| PTFE Material | FDA approved smooth bore |
| Braid Material | AISI 304 or AISI 316 |
| Size Range | 6mm to 25mm |
| Temperature Range | -60°C to 260°C |

| | Smoothbore PTFE Hose c/w Stainless Steel Braid | | | | | | | |
|----------------|--|------------------|-----------------------|--------------------------------|------------------------------|-------------------------|--|--|
| Size (inch) | Tube Wall Thickness (mm) | Braid OD (mm) | Tolerance +/- (mm) | Max. Working Pressure (Bar) | Min. Burst Pressure (Bar) | Min Bend Radius (mm) | | |
| 1⁄4 | 0.64 | 8.64 | 0.60 | 241 | 724 | 76 | | |
| 3⁄8 | 0.64 | 13.21 | 0.60 | 219 | 655 | 127 | | |
| 1/2 | 0.76 | 15.40 | 0.60 | 161 | 483 | 140 | | |
| 5⁄8 | 0.89 | 18.40 | 0.75 | 138 | 414 | 165 | | |
| 3⁄4 | 0.89 | 22.10 | 0.85 | 114 | 345 | 203 | | |
| 1 | 1.10 | 29.75 | 1.20 | 69 | 207 | 305 | | |

All Hose Assemblies compliant with Pressure Equipment Directive 2014/68/EU



Convoluted & Anti-Static – Stainless Steel Braid



| | Technical Characteristics |
|----------------------|--|
| PTFE Material | FDA approved black/white virgin convoluted or black anti-static convoluted |
| Braid Material | AISI 304, AISI 316 or synthetic polymer |
| Available Options | Bounce Ring Protectors and Spiral Guards Specialist requirements such as heat traced and duplex assemblies. Antistatic liners are available for when electrically resistive fluids are being transferred at high flow rates. |
| Size Range | 10mm to 100mm |
| Temperature Range | -60°C to 260°C |

🚺 💽 📇 🛄 🗊 🚺 🖉 💋

| | Convoluted & Anti-Static PTFE Hose c/w External Vacuum Wire and Stainless Steel Braid | | | | | | | | | |
|--------------|---|--------|-------------------|---------|---------|----------------|-----------------------------|---------------------------|------------------|------------------|
| Size (in) | Braid II | D (mm) | Wall Thickness | Braid O | PD (mm) | Bend Radius | Max. Working Pressure | Min. Burst Pressure | Vacuum (mbar) | Weight (gr/m) |
| | (min) | (max) | (mm) | (min) | (max) | (mm) | Bar | 20C | 20C | |
| 1⁄4 | 5.5 | 6.9 | 0.76 | 11.4 | 13.3 | 25 | 35 | 170 | 744 | 150 |
| 3⁄8 | 8.5 | 10.5 | 0.76 | 14.7 | 16.5 | 25 | 35 | 170 | 744 | 203 |
| 1/2 | 11.6 | 13.6 | 0.89 | 17.9 | 20 | 25 | 50 | 250 | 947 | 220 |
| 5⁄8 | 15.1 | 16.4 | 0.89 | 24.7 | 25.8 | 35 | 35 | 170 | 947 | 320 |
| 3⁄4 | 19.5 | 20.5 | 1 | 28.6 | 31.4 | 55 | 60 | 290 | 947 | 540 |
| 1 | 24.5 | 25.5 | 1.1 | 34.2 | 38.2 | 85 | 40 | 210 | 947 | 890 |
| 11⁄4 | 31.5 | 32.5 | 1.15 | 41.9 | 46.1 | 100 | 45 | 210 | 947 | 1180 |
| 11⁄2 | 36.5 | 37.5 | 1.45 | 47.2 | 49.9 | 120 | 40 | 175 | 947 | 1710 |
| 1¾ | 44.5 | 45.5 | 1.45 | 55.8 | 61.4 | 135 | 25 | 135 | 947 | 2450 |
| 2 | 49.5 | 50.5 | 1.5 | 60.5 | 66.7 | 165 | 25 | 135 | 947 | 2610 |
| 21/2 | 62.5 | 63.5 | 1.6 | 80.9 | 89.1 | 230 | 14 | 60 | 947 | 3440 |
| 3 | 73.5 | 74.5 | 1.6 | 90.4 | 99.6 | 260 | 12 | 65 | 947 | 4710 |
| 4 | 94.5 | 99.5 | 1.82 | 121.1 | 127.5 | 400 | 10 | 40 | 947 | 5550 |

All Hose Assemblies compliant with Pressure Equipment Directive 2014/68/EU

We reserve the right to change hose specifications without prior notice



Convoluted & Anti-Static – Polymer Braid



| | Technical Characteristics |
|----------------------|--|
| PTFE Material | FDA approved black/white virgin convoluted or black anti-static convoluted |
| Braid Material | Synthetic polypropylene yarn braid (Blue or Black) |
| Size Range | 20mm to 100mm |
| Temperature Range | -30°C to 95°C |


| Convoluted & Anti-Static PTFE Hose c/w External Vacuum Wire and Polypropylene Braid | | | | | | | | | | |
|---|---------------|-------|-------------------|---------------|-------|----------------|-----------------------------|---------------------------|------------------|------------------|
| Size (in) | Braid ID (mm) | | Wall Thickness | Braid OD (mm) | | Bend Radius | Max. Working Pressure | Min. Burst Pressure | Vacuum (mbar) | Weight (gr/m) |
| | (min) | (max) | (mm) | (min) | (max) | (mm) | Bar 20C | | 20C | |
| 1⁄4 | 11.6 | 13.6 | 0.89 | 21.4 | 23.4 | 50 | 10 | 40 | 947 | 210 |
| 5⁄8 | 15.1 | 16.4 | 0.89 | 26.3 | 28.2 | 65 | 10 | 40 | 947 | 400 |
| 3⁄4 | 19.5 | 20.5 | 1 | 31.1 | 33.9 | 55 | 10 | 40 | 947 | 490 |
| 1 | 24.5 | 25.5 | 1.1 | 36.7 | 40.7 | 85 | 10 | 40 | 947 | 810 |
| 11⁄4 | 31.5 | 32.5 | 1.15 | 44.4 | 48.6 | 100 | 10 | 40 | 947 | 1070 |
| 11⁄2 | 36.5 | 37.5 | 1.45 | 49.7 | 52.4 | 120 | 10 | 40 | 947 | 1310 |
| 1¾ | 44.5 | 45.5 | 1.45 | 58.3 | 63.9 | 135 | 10 | 40 | 947 | 1850 |
| 2 | 49.5 | 50.5 | 1.5 | 62.5 | 69.2 | 165 | 10 | 40 | 947 | 2050 |
| 21⁄2 | 62.5 | 63.5 | 1.6 | 83.4 | 91.6 | 230 | 10 | 40 | 947 | 3440 |
| 3 | 73.5 | 74.5 | 1.6 | 92.9 | 102.2 | 260 | 10 | 40 | 947 | 3920 |

All Hose Assemblies compliant with Pressure Equipment Directive 2014/68/EU



Metallic & PTFE Assemblies – Standard End Configurations

Metallic and PTFE hose assemblies are available in a wide variety of end configurations in common materials including stainless steel, aluminium and mild steel.



Hoses Assemblies manufactured as an assembly to customer specification. Larger sizes available on request All hoses are tested 150 p.s.i air under water and can be supplied with a wide range of certification if required.

All Hose Assemblies compliant with Pressure Equipment Directive 2014/68/EU





Specialist & Custom Built

Bulkstream

| CERTIN CO. |
|------------------------|
| STOLES TO |
| EULISSIREAN CONTRACTOR |
| |
| |
| |
| |
| |

| | Technical Characteristics | | |
|----------------------|--|--|--|
| Description | This special range of Dixon hoses are often referred to as hand-built hoses | | |
| | Assemblies with either built in or crimped ends | | |
| | Built to bespoke customers' requirements, according to application | | |
| Hose Material | Rubber Compound (liner) | | |
| Braid Material | Smooth or corrugated cover | | |
| Bore Size Range | 51mm to 1000mm | | |
| Length | Various (NB: maximum length is determined by mandrel length of the relevant bore size) | | |
| Working Pressure | 3.5 bar to 40 bar | | |
| Vacuum | 0.9 bar | | |
| Temperature Range | -30°C to +150°C (depending on application & rubber liner compound) | | |
| Hose Standards | BS EN 1765 for ship to shore or ship to ship EN 12115 for chemical Lloyds Approval standard hoses are available Others upon request | | |



| Material & Application | | | |
|---|---|--|--|
| Rubber compound (liner) | Typical Applications | | |
| NBR (Nitrile Butadiene Rubber) | Fuels: • Oils • Diesel • Mud & others | | |
| EPDM (Ethylene Propylene Diene Monomer) | Chemicals: • Sea water • Hot Water & others | | |
| NR (Natural Rubber) | Dry powders: • Sand • Animal feed & abrasives | | |
| SBR (Styrene Butadiene Rubber) | • Air • Water | | |

Additional rubber compounds available include: CSM (Hypalon), FPM (Viton), CR (Chlorobutyl).

Heat Traced /Jacketed Hose

Metallic & Industrial hoses can be provided with an electric heat trace cabling to facilitate heating of the hose body ensuring continuous flow of product. This can be supplied and terminated with an electrical junction box at one hose end.


Hoses can be designed and engineered to bespoke requirements including heat shrink and jacketed covers. Heated/jacketed hoses can also be provided using hot water of steam.



All Hose Assemblies compliant with Pressure Equipment Directive 2014/68/EU



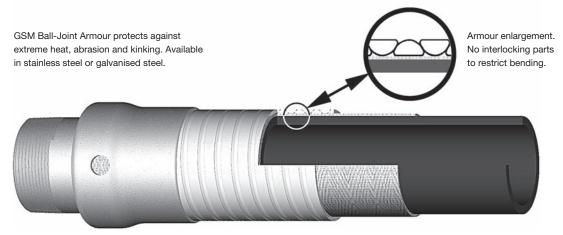
GSM Ball Joint Armoured Hose



Resists kinking Superior flexibility Resists external heat Protects against abrasion


Technical Characteristics

- Provides longer life
- Works with many types of end fittings
- Suitable for low and high pressure conditions, including high pressure hydraulic use
- Armour available in galvanised steel and stainless steel
- Cost effective



Various layers of fibreglass insulation can be applied to resist extreme heat.

Inner hose supplied is designed for material conveyed. (Hose can be rubber, PTFE or metal).



GSM Water, Oxygen and Gas Hoses handling critical Steel Mill applications.

All Hose Assemblies compliant with Pressure Equipment Directive 2014/68/EU



Hose & Coupling Solutions

Dixon are a leading manufacturer and supplier of an immense array of hose and coupling products utilised across a wide range of industries.

Our vast product range includes many differing options to complement the hose offering whether used to make hose assemblies in-house or on plant, tankers and machinery. From standard crimped couplings to genuine Boss steam fittings.

For further information on any of couplings, fittings and valves below please do not hesitate to contact our sales office or visit us online at **www.dixoneurope.co.uk**



AIR FITTINGS & ACCESSORIES



Air Receiver Manifold, "Air King" Universal Couplings & Clamps, European Compressor Couplings & Clamps. King Cable Safety Device, Quick Release Couplings, Manifolds, Air Valves, Blow Guns, Tube Fittings & Valves, Filters, Regulators, Thermometers, Gauges, Hose Racks & Reels, Safety Check Valves.

CAM & GROOVE



Full Range of Cam & Groove to MilL- C-27487, DIN 2828, "Andrews", "Boss-lock", "EZ Boss-lock" Brands, High Pressure Range up to 60 Bar, Stainless Steel, Aluminium, Brass, Bronze, Polypropylene, Reducing Couplers, Adapters, Gaskets, Spares, Accessories, Dry Disconnects, Crimp Style.

DIN STANDARD PRODUCTS



Storz Couplings, Smooth Tails & Safety Clamps - DIN 2817, Cam & Groove DIN 2828, Fixed & Swivel Flanges (DIN 2817,2362 & 2673). Hygienic Din Fittings & Clamps, Tank Wagon Couplings (DIN 28450), Spares & Seals, Steam DIN 2826 Male, Female & Flanged Fittings & Couplings.

BRASS FITTINGS



Hose Stations, Nozzles, Garden Hose Fittings, Garden Hose, Brass Shank Fittings, Brass Fittings, Ferrules, Crimping Tools.

CLAMPS



Heavy Duty & Spiral, Single & Double Bolt Clamps, Worm Gear, Band Clamps, T-Bolt Clamps, Aero Seal. Air, Steam, Hygienic & Industrial Application Clamp Range, Clamp Kits, Tools & Accessories.

FITTINGS & ADAPTERS



Hydraulic Pipe Fittings, Weld End Pipe Fittings, Flanged Fittings, Flanges, Reducers, Threaded Adapters, Plugs, Caps, Swivel Adapters.



Hose Fittings and Accessories

HYGIENIC VALVES & FITTINGS



Couplings (DIN, RJT, SMS, IDF, Tri-Clamp), Clamps, Gaskets, Elbows, Tees, Ferrules, Reducers, Valves (Butterfly, Ball & Check), Sight Glasses, Hose Assemblies, Wash Down Guns, Biopharm, Dairy, Actuated Valves, Bespoke Fabricated Configurations.

QUICK RELEASE FITTINGS



Range of Pneumatic, Hydraulic, Dry Disconnects. ISO-A & ISO-B Interchange, ISO 16028 Flushface, Snap-Tite, CEJN, Hansen, Bowes, Macdonald, Faster, Rectus, Stucchi, Tema Interchanges.

SWIVEL JOINTS



V-Ring Type & O-Ring Type Swivel Joints.

PERMANENTLY ATTACHED FITTINGS - HOLEDALL®



Plain End Stem, Threaded Stem, Victaulic Groove Stem, Flanged Stem, Ferrules, Hygienic, Industrial, Concrete Placement & Offshore Range, Rotary & High Pressure, Frac Fittings, Internal Swaging Machines & Accessories.

STEAM COUPLINGS & CLAMPS - 'BOSS'



"Boss" & "EZ-boss" Ground Joint & Washer Type Couplings, "Boss" Clamps, Stems & Adapters, Air Hammer Fittings, "Boss"/Holedall Fittings, Steam Quick Disconnects. DIN 2826 Male, Female & Flanged.

PETROLEUM, DRY BULK & OVERFILL PREVENTION



Adapters & Couplers, Valves, Caps, Gauge Hatches, FloTech[™] Overfill Prevention, Nozzles, Pressure & Vacuum Valves, Reducers, Tank Truck Fittings, Shank Couplings, Pipe Caps, Sight Flow Indicators.

WATER COUPLINGS



Agri Lock, Bauer Type, Hinge Lock, Victaulic, Geka Type, King Shank, King Combination Nipples, Wash Down Guns.





Ball, Butterfly, Gate & Foot, Steel, Stainless Steel & Polypropylene, Strainers, Skimmers, Safety Check, Steam, Air, Hygienic & Actuated Valves.

Spiral Hose Guard



| | Technical Characteristics |
|----------------------|--|
| Application | Provides heavy duty hose, cable or wire protection. Used in mining, quarrying, forestry, offshore industries and most hydraulic hose applications |
| Features | Crush and high abrasion resistance |
| | Chemical and UV ray resistant |
| | Self-lubricating to reduce hose wear |
| | Easy to install on-site |
| | Smooth radius on all edges |
| | Can be used on single or multiple hose bundles |
| | Approved by MSHA 1C-231/1 |
| Colour | Black, red, blue, yellow |
| Temperature Range | -50°C to 90°C, (-58°F to 194°F) |

Hose Tags



| | Technical Characteristics |
|-------------|--|
| Application | Dixon offers a comprehensive range of tags and labels that can be applied to a wide variety of |
| | hoses and related components. These tags are resistant to oil, grease and hydraulic fluids |

All Hose Assemblies compliant with Pressure Equipment Directive 2014/68/EU

We reserve the right to change hose specifications without prior notice



Email: sales@dixoneurope.co.uk

Fire Jacket



| | Technical Characteristics |
|----------------------|--|
| Application | Used to protect hose and hose assemblies, tubing, piping, wiring and cables from high temperatures or molten splash. Will also help maintain line temperature and reduce environmental overheating and overcooling |
| Features | • Resistant to hydraulic fluids and lubricating oil |
| | Supplied in 50ft lengths, (not continuous) |
| | Sleeving slides easily over hose and expands to go over fittings |
| Colour | Iron oxide red |
| Temperature Range | -54°C to 260°C, (-65°F to 500°F) |
| Materials | Compounded silicone rubber coating over fiberglass |
| | Completely non-asbestos |

King Cable[™] Hose Restraint

| | Technical Characteristics | | |
|-----------------|---------------------------|---|--|
| CORRECT | Application | Dixon King Cable Hose Restraints minimise damage to equipment and injuries to personnel. Reaches across the hose fittings to provide standby safety for hose | |
| | Features | Spring-loaded loops in the cable ends open easily to pass over the couplings for a firm grip on the hose. | |
| | | Hose-to-hose or hose-to-rigid outlet | |
| | | King cable is the low cost answer to eliminate injuries caused by broken air | |
| INCORRECT | | Hose connections | |
| - CV -Parameter | | Highly resistant to rust and corrosion | |
| | | • No tools needed - easy to install and remove | |
| | | Maximum working pressure: 200 PSI | |
| | | Safety clip & lanyard used to lock Air King couplings | |
| | | Stainless steel safety marine eye used to connect safety cable to a bolt on tool | |
| | | Bronze/copper ferrule for special environmental conditions.e.g.mining/offshore | |
| | | | |

All Hose Assemblies compliant with Pressure Equipment Directive 2014/68/EU



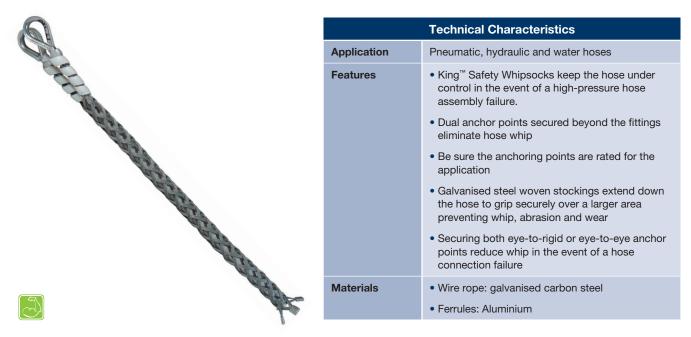
Hose Fittings and Accessories

Nylon King Cable[™]



| Technical Characteristics | | |
|---------------------------|--|--|
| Application | Ideally suited for applications where the media being transferred is under higher working pressures such as air, water, hydraulic and slurry | |
| Features | Strong, flexible nylon webbing Superior corrosion and spark resistance over metal restraints Rubber grommets securely choke eyes around hose Must be installed in the extended position (no slack) Shipped with labels detailing working pressures and safety instructions Maximum working temperature: 93°C Minimises damage to equipment and injuries to operators in the event hose, couplings or clamps fail, or there is an accidental separation of the assembly | |
| Materials | Strap: nylonGrommets: rubber | |

King[™] Safety Whipsocks



OTHER HOSE ACCESSORIES AVAILABLE ON REQUEST: • HEAT SHRINK • BOUNCE RINGS • SCUFF STRIPS • SPRING GUARD • GRIPLOCK • FOAM PIPE INSULATION

All Hose Assemblies compliant with Pressure Equipment Directive 2014/68/EU



S.T.A.M.P.E.D.

When fabricating and specifying hose assemblies ask the following questions:

| <u>S</u> ize: | What is the I.D. (Inside Diameter) of the hose? What is the O.D. (Outside Diameter) of both ends of the hose? What is the overall length of the assembly required? |
|----------------------|--|
| <u>T</u> emperature: | What is the temperature range of the media (product) that is flowing through the hose assembly? What is the temperature range of the environment that surrounds the outside of the hose assembly? |
| Application: | How is the hose assembly actually being used? Is it a pressure application? Is it a vacuum (suction) application? Is it a gravity flow application? Are there any special requirements that the hose assembly is expected to perform? Is the hose being used in a horizontal or vertical position? Are there any pulsations or vibrations acting on the hose assembly? |
| <u>M</u> edia: | What is the media/material that is flowing through the hose assembly? Being specific is critical. Check for: Abrasive materials, chemical compatibility, etc. |
| <u>P</u> ressure: | What is the maximum pressure including surges (or, maximum vacuum) that this hose assembly will be subjected to? Always rate the maximum working pressure of your hose assembly by the lowest rated component in the system. |
| <u>E</u> nds: | What couplings have been requested by the user? Are they the proper fittings for the application and hose selected? |
| <u>D</u> ixon: | Dixon recommends that, based on the hose, fittings and attachment method used, all assemblies be permanently marked with the designed working pressure and intended media. Do not use other manufacturer's fittings or ferrules with Dixon products due to the differences in dimensions and tolerances. We also recommend that all hose assemblies be tested frequently. |

All Hose Assemblies compliant with Pressure Equipment Directive 2014/68/EU

We reserve the right to change hose specifications without prior notice



B.E.S.A.F.E.

We encourage you to share this information with anyone who may be effected by the selection, installation, maintenance or use of any hose assembly. Always use quality products to B.E.S.A.F.E.

Hose assemblies must be inspected prior to each use. Worn out fittings, attachment devices, hose and accessory items must be replaced. Retaining devices (safety devices) such as clips, cables or chains must be used. Clamps must be checked regularly to the specified torque found in the Dixon literature. Under no circumstance should any coupling be disconnected while under pressure unless the coupling is specifically designed to do so. Disconnecting couplings under pressure could result in serious injury or death, and destruction to property and equipment.

For all hose assemblies in use:

| <u>B</u> eware | hose assemblies when used improperly or in the wrong application can be dangerous. The maximum working pressure shown on the hose is not an indication of the working pressure of the assembly. Based on the hose, fittings and attachment method used all assemblies should be permanently marked with the designed working pressure and the intended media. The assembly working pressure should be permanently displayed. Hose assemblies must be used for the intended service only. Never alter manufactured product or substitute component parts. |
|-------------------|---|
| <u>E</u> liminate | hazardous conditions by inspecting, maintaining and testing hose assemblies. Dixon recommends that all hose assemblies are tested in accordance with the hose manufacturer's specifications. The application determines the regularity of the re-testing schedule. |
| <u>S</u> ecure | and inspect hose, fittings, clamping devices and safety accessories before each use. Never take for granted that the coupling or attachment devices are properly installed. |
| <u>A</u> lways | inspect and re-tighten the bolts of any bolt style clamping device to the manufacturer's torque specifications. |
| <u>F</u> ittings | hose and clamping devices that are worn out or damaged must be removed from service. |
| <u>E</u> ducate | your employees about the proper use, care and potential hazards of hose assemblies. Take advantage of Dixon's free Hose Assembly Safety Programme and the follow up Training Seminar to aid you in setting up your own inspection programme. Any questions on applications, use or assembly call our technical support team. |



Hose and Hose Coupling Safety

"The very properties that make compressed gases useful in almost every area of modern life can also make them dangerous when mishandled. Years of experience with compressed gases have led to practices and equipment which, if employed, result in complete safety."**

Dixon hose couplings have been carefully engineered to meet specific requirements. If hose or couplings are not used in correct applications or are incorrectly applied, accidents and downtime can result. It is up to the end user to inform the distributor of the application and pressures involved when ordering hose assemblies and it is up to the distributor to supply the right hose and coupling for that application. When in doubt, Dixon is here to help you with a proper coupling recommendation.

1. Air hose couplings

This form of energy can be one of the most dangerous because it is used in so many applications and, when mishandled, can have more serious results than fluids. Air, as a gas, is compressible (fluids press only against hose or vessel walls and lose little volume under pressure). When pressurised air releases suddenly, it does so with explosive force and can cause rapid hose whip, which can do serious physical harm to personnel or damage to nearby objects. This is why the selection of proper hose and couplings for air lines is so important, along with their proper installation and maintenance. Never take for granted that a coupling is installed properly or a clamp fully tightened on an air hose - check it regularly and use safety devices (see paragraph 4).

2. Steam and gas

The same rules apply for steam and gas, but, because these are inherently more hazardous materials, personnel tend to treat hose and couplings on these lines with more respect and care. Checking clamp tightness is very important with steam hose, where it is not unusual for clamps to loosen in service, in which case they must be retightened! Safety devices should also be used (see paragraph 4).

3. Fluid hose couplings

Again, nothing should be taken for granted - in particular, check clamps for tightness each time the lines are used - especially when petroleum products or other hazardous liquids are involved. Large diameter hose, when suspended, can also be quite dangerous if it drops unexpectedly due to a coupling "pull-out" or sudden disconnection. A heavy fitting or clamp, plus the weight of the hose itself falling from any significant height, can cause injuries or damage. Be sure to use safety devices (see paragraph 4).

4. All hose assemblies

All hose assemblies should be treated with respect as potential hazards. Worn-out fittings should be replaced. Retaining devices such as clips, cables or chains should be used. Clamps should be checked regularly. Under no circumstances should any coupling be disconnected while under pressure, unless the coupling is specifically designed to do so. Disconnecting couplings under pressure could result in serious injury or death, and destruction of property and equipment.

**"Handbook of Compressed Gases"



Telephone: +44 (0)1772 323529

General Safety Information

Pressure Ratings

Pressure ratings for couplings, as stated in this catalogue, are based upon ambient temperature (21°C or 70°F) applications with true hose I.D., new Dixon supplied couplings, new Dixon supplied clamps, new quality hose, and proper installation by a qualified assembler using Dixon procedures and equipment. In addition, temperature can affect coupling retention. For temperatures other than ambient (21°C or 70°F) contact the hose manufacturer or call Dixon.

Product Selection

Many of the products in this catalogue are used in hose assemblies in a variety of applications. The safety of any hose assembly rests on the proper selection, installation, testing and use of each product. The safe use of any product in this catalogue is dependent upon the correct selection of the hose, fittings and method of attachment. To ensure such a proper selection, the user must inform the distributor of the application and pressure involved when ordering hose assemblies. The use of S.T.A.M.P.E.D. (Size, Temperature, Application, Media, Pressure, Ends, Dixon) will help in the proper selection of hose assembly components (see next page). The selection of couplings and clamping devices is the responsibility of the purchaser or user, based upon the hose manufacturer's recommendations. If the purchaser or user is uncertain about the use or application of a product, Dixon stands ready to provide information, including test results (if available), coupling and clamping recommendations and other data to help resolve those matters.

Installation

To achieve a safe and reliable assembly, proper installation procedures must be followed. Each component of the assembly has a part in determining these procedures. The purchaser or user must follow proper procedures.

If the purchaser or user has any questions regarding installation, please contact Dixon.

Testing

Dixon recommends that all hose assemblies be tested in accordance with the hose manufacturer's recommendations.

Re-testing and inspection

Dixon recommends inspection and re-testing of hose assemblies on a regular and consistent basis in accordance with the hose manufacturer's recommendations. The application determines the regularity of the inspection and retesting schedule. Any worn-out fittings, damaged hoses or missing safety devices should be replaced immediately. Bolt-style clamps must be checked and retightened on a regular and consistent basis.

Proper selection, care, use and maintenance of hose couplings and accessory items

All hose assemblies should be viewed as potential hazards. This document is designed to inform and educate anyone who manufactures, specifies, supplies, purchases, assembles, uses, maintains or tests any hose assembly or its component parts. The proper selection and maintenance of hose, couplings, attachment devices and accessories are imperative. It is the end users responsibility to identify to the distributor the application and any special conditions that the hose assembly must meet. It is the distributors responsibility to supply the proper assembly for the intended application. Accidents and down time may occur if hose assemblies are not properly selected for the specific application. The performance and safety of the assembly is affected by the quality of the individual components. The use of the acronym S.T.A.M.P.E.D. (Size, Temperature, Application, Media, Pressure, Ends, Dixon) will help in the proper selection of the hose assembly components (see following page).

WARNING!

Failure to use these procedures can result in serious injury or death, and destruction of property and equipment.

Dixon Hose Assembling

To provide a complete service to it's customers, Dixon has made considerable investment in its extensive in-house hose assembling capabilities, under pinned by a traceable Quality System in accordance with BSEN ISO 9001:2008 and compliance with PED 2014/68/EU. The capability is supported by a huge inventory of couplings to produce hose assemblies utilising the following methods:

Rubber, PTFE* and Composite**

- Internal Expansion (IX) 25mm to 305mm nominal bore
- External Crimp (EC) 6mm to 102mm nominal bore
- External Swage (ES) 25mm to 102mm nominal bore
 * EC only, **EC & ES only

Rubber and PVC

- Heavy Duty Double Bolt Clamps
- Band & Pre-formed Band Clamps
- Heavy Duty T-Bolt Clamps
- Hi-Torque Clamps
- Compression Rings
- BSEN 14420-3:2004 Safety Clamps (formerly DIN 2817 etc)

Metal

- · Welding procedures are in accordance with ASME IX, and BSEN 288
- Welders Qualifications to ASME IX and BSEN 287

Test procedures and additional services

Our pressure testing facilities include:

- Pneumatic Leak Test (Air under Water)
- Hydrostatic Proof and Burst tests up to 380 bar (5510 psig)
- Hydrostatic Proof and Burst test certification can be supplied with a Chart Recorder read-out if requested at time of order placement
- Assemblies can also be Hydrostatically tested using de-mineralised water (Maximum Chloride content of 30mg/l) when requested
- Liquid Penetrant Inspection to ASME V Article 6 & ASME B31.3 Table 341.3.2
- Liquid Penetrant Technicians qualified to PCN Level 2
- Sub-Contract X-Ray in accordance with ASME V Article 6 with acceptance level to ASME B31.3 Table 341.3.2
- Endoscope
- Chemical Etching
- Tagging



Pressure Equipment Directive 2014/68/EU

The Pressure Equipment Directive 2014/68/EU was embraced by the European Parliament and the Council of Ministers on 29 May 1997, enforced a further 2 years later on 29 November 1999 but with a 3 year grace, whereby compliance to its requirements were elective until 29 May 2002.

Failure to comply could result in prosecution by way of a fine, prison sentence or both.

On the whole the PED is legislation across the European Environment Agency (EEA), which requires that all pressure equipment must be fully compliant with regards to particular aspects such as material selection, design, manufacturing techniques, personnel qualification, testing requirements, product marking and user liability.

The Directive covers pressure equipment and assemblies with a maximum allowable pressure PS greater than 0.5 bar and includes such equipment as reaction vessels, industrial pipe-work, pressurised storage containers, heat exchangers, pressure accessories and safety devices. The PED's interpretation of an assembly being several pieces of pressure equipment assembled to form an integrated system.

PED accreditation, where applicable, allows for the active placing of the CE mark on pressure equipment and is a given passport to free trade within the EEA, without the need for statutory inspection by current Member States.

As a result, Dixon Group Europe have revised their manufacturing methodology and integrated an already efficient ISO 9001 quality management system with the Essential Safety Requirements of the PED, accredited by Lloyds Register, Notified Body Number 0038.

For further information on how this can benefit your business, please contact us on 01772 323529.


Metallic Hose Assembly Length Tolerances


Dimension Tolerances meeting the requirements of class 1 of the EN ISO 10380 standard applies to all Dixon metallic hose assemblies.

- Lengths above 1m shall be manufactured to +3% & -1% tolerance
- Lengths below 1m shall to manufactured + 1 & -1% corrugation

These tolerances are applicable regardless of bore size. Lengths below 1m is Dixon's definition of a short length.

De-rating factors will apply for elevated temperature applications, refer to the technical section or call Dixon for further information.







Procedure For Sanitising Dixon Food Hoses

The sanitising procedure incorporates all those physical and chemical treatments which are essential to guarantee that the tube can be labelled "clean" from physical, chemical and biological aspects.

A surface can be considered clean when there is no trace of contaminants and is not unctuous to the touch.

Please follow the instructions mentioned below to ensure that no noxious substances or processing residues may affect the conveyed foodstuffs.

FIRST CLEANING

Normally new hoses have the typical "rubber smell" and may contain different processing residues such as surfactants and dust. These hoses should be treated before their use with hot water (80-90°C), phosphoric acid (max. 2% for 10 minutes), followed by a sodium hydroxide solution (max. 5% for 15 minutes) and finally rinsed with potable water. The possible drying can be done with steam at 110°C (max. for 30 minutes).

SANITISING

Our food-quality hoses may be treated with the most common cleaning agents and disinfectants, including the Clean-in-Place (CIP) procedures. We suggest in any case to follow the concentrations and the instructions given by the Manufacturers of the detergents in question.

| TUBE | NR | NBR | EPDM | IIR | UHMWPE | |
|-----------------|--------------------|--------------------|--------------------|--------------------|--------------------|--|
| Steam | 110°C max. 30 min. | |
| Soda | 5% x 15 min. | |
| Peracetic Acid | 1% x 30 min | |
| Phosphoric Acid | 2% x 10 min. | 2% x 10 min. | 2% x 15 min. | 2% x 15 min. | 2% x 15 min. | |
| Nitric Acid | 2% x 10 min. | 2% x 10 min. | 2% x 15 min. | 2% x 15 min. | 2% x 15 min. | |

In order to guarantee the optimal life of the hoses we recommend to follow the following indications:

The cleaning and sanitising procedure of the food-quality hoses, if carried out at normal conditions, neither causes changes in their properties nor affects their life-time.

On the contrary, the treatment at extreme temperatures and concentrations, or for too long time, will quickly weaken the materials properties and consequently will considerably shorten the life of the hose.



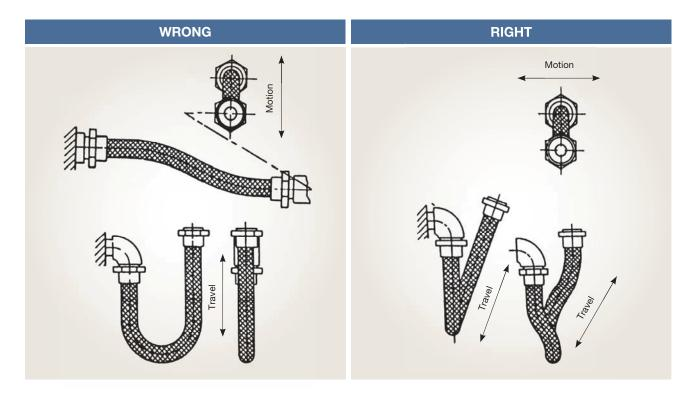
Installation & Safety: Metallic Hose

When installed correctly within the design parameters of the hose to be used, Stainless Steel hose assemblies can give many years of satisfactory life. To help maximise the working life the following rules should be observed.

Torque - Stainless Steel hose assemblies should never be subject to torque.

Hose is subjected to torque by:

- 1. Twisting during installation. This can be minimised by the use of a swivel joint at one end, where the fixed fitting is tightened up first. Two spanners should be used on union fittings.
- 2. Twisting when flexed. The hose should be installed so that flexing takes place in one plane only and the direction of motion must be perpendicular to the centre line of the hose. Pipework must be anchored and guided at each change of direction where a hose is used to absorb pipework movement.



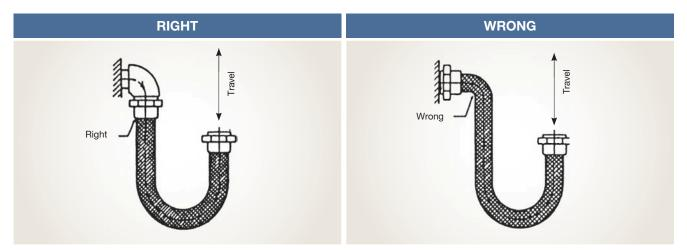
Rubbing - Any signs of external damage should cause the hose to be replaced. Damage to the braid will cause the pressure capacity of the hose to be compromised, possibly endangering personnel.

Pressure - Always refer to the maximum working pressure of the hose before installation. Always take into account the other working conditions such as temperature and pulsation.

Pulsation or Shock Pressures - These can be caused by the fast opening or closing of valves etc. and can cause premature failure through metal fatigue. Where this cannot be avoided the maximum working pressure of the hose should be reduced by 50%. Installation should be in a straight line with no slack on the braid.



Small Radii - Small radii should be avoided and the minimum centre line bend radius of the hose should always be observed. Be aware of the different bend radii for dynamic (i.e. constantly moving) and static (i.e. anti vibration) applications. The use of Parrap hose or solid elbows should be considered. If the application causes the hose to flex below the minimum bend radius near the ferrule, the use of a hose 'bend limiter' can be considered.



Flow Velocity - The convolutions can effect high flow velocities in one of two ways:

- Turbulence. Velocities above 150 Ft/Sec for Gas or 75 Ft/Sec for Liquid can cause turbulence within the hose convolutions leading to metal fatigue. To overcome this, the use of the next size of hose, with or without a liner, can be effective. For hoses bent through 90° the above flows should be reduced by 50%, for 45° reduce by 25%.
- Pressure Loss. As a rough guide it can be assumed that the pressure loss in a Convoluted Stainless Steel hose is twice that for new, welded steel pipe. This means that an increase in the bore size of 15% will reduce the pressure loss to that of the steel pipe.

Temperature:When operating at elevated temperatures, a 'correction' factor should be applied
to reflect the changed state of the hose material.

| STAINLESS STEEL CORE GRADE 321 (1.4541) | | | | | | | | | | |
|---|------|------|------|------|------|------|---------|---------|------|------|
| TEMPERATURE °C | -200 | -150 | -100 | -50 | 0 | 50 | 100 | 150 | 200 | 250 |
| FACTOR | 1 | 1 | 1 | 1 | 1 | 0.93 | 0.83 | 0.78 | 0.74 | 0.70 |
| TEMPERATURE °C | 300 | 350 | 400 | 450 | 500 | 550 | 600 | 650 | | |
| FACTOR | 0.66 | 0.64 | 0.62 | 0.60 | 0.59 | 0.58 | Enquire | Enquire | | |
| | | | | | | | | | | |
| STAINLESS STEEL CORE GRADE 316 (1.4404) | | | | | | | | | | |

| STAINLESS STEEL CORE GRADE 316 (1.4404) | | | | | | | | | | |
|---|------|------|------|------|------|------|---------|---------|------|------|
| TEMPERATURE °C | -200 | -150 | -100 | -50 | 0 | 50 | 100 | 150 | 200 | 250 |
| FACTOR | 1 | 1 | 1 | 1 | 1 | 0.90 | 0.73 | 0.67 | 0.61 | 0.58 |
| TEMPERATURE °C | 300 | 350 | 400 | 450 | 500 | 550 | 600 | 650 | | |
| FACTOR | 0.53 | 0.51 | 0.50 | 0.49 | 0.47 | 0.47 | Enquire | Enquire | | |

The above information is intended as a guide only, and as such the above specifications cannot be held to be mandatory. Dixon reserves the right to change and modify designs and specification without notice.



Dixon Flexible Hose Assembly Installation, Maintenance & Safety Guidelines

Provided the correct and full conditions of use have been given at the time of order placement and the assembly is subsequently installed within its design parameters, the flexible hose assembly (FHA) or pressure equipment can give many years of satisfactory service life. To help maximise this service life the following guidelines should be followed.

1. Integrity

The integrity of FHAs is very dependant on the correct selection of hose product and adherence to the installation procedures. Dixon suggest that all personnel required to install, inspect and maintain FHAs should be formally authorised, and fully conversant with the appropriate installation, test and maintenance procedures, failure criteria etc.

2. Safety Considerations

- FHAs should not be used where it is safer to install permanent pipework.
- Design FHA's suitability with systems piping and equipment.
- Application suitability of the FHA in relation to media, pressures, temperature and when used in suction applications, ability to withstand vacuum.
- External Environment FHAs should only be used for duties for which they are approved.
- Installation FHA's should be adequately supported and installed to the manufacturer guidelines, as applicable and consistent with the best practice principles contained within this guidance document.
- Length FHA's should be kept to a minimum, consistent with flexibility and required function.
- Electricity dangers of static electricity in the application and effects on all components associated with FHA's continuity requirements.

3. Vibration/Movement

FHAs may eliminate the transmission of vibration or movement in a specific application. FHAs will only efficiently eliminate the transmission of vibration, movement or noise if the adjacent pipework is properly anchored on the downstream side of the hose. In the worst cases, failure to ensure this can lead to uncontrolled movement of the FHAs and premature failure.

4. Misalignment

FHAs should not be used as a remedy for poor design or installation, eg to correct misalignment of rigid components.

5. Degradation

Degradation of FHAs can be accelerated due to heat, environmental conditions or contamination of the outer coverings and braids due to chemicals, ultraviolet light, ozone, salt, water etc. It should be noted that the fluid composition could change over the expected lifecycle.

Note: Heat tracing and insulation can considerably accelerate any corrosion mechanisms.

6. Storage

All FHAs should be stored in clean, dry conditions and hoses of rubber and composite construction should be kept in a cool atmosphere protected from direct sunlight. Some hose linings, if not protected prior to putting into service, have a finite shelf-life.



7. Cleaning and Flushing

All components used in a system that includes a FHA should be cleaned and flushed prior to use, to prevent debris being carried, damaging the liner of the hose.

8. Operations, Maintenance, Inspection & Testing

Users should ensure that all FHAs are subject to a periodic inspection routine. Only authorised, competent personnel should be permitted to install, inspect and maintain flexible hose lines. Visual inspection of the hose body for cuts, kinks, bulges, signs of abrasion, corrosion products etc. Particular attention should be focused close to the end coupling for signs of over-bending or leakage.

9. Changing Conditions

The user should be aware of changing conditions, which may move the FHAs away from the original design intent. Changes can include, but are not limited to: pressure, temperature, flow, media etc.

10. User's/Purchaser's Responsibility to Define Requirements

The user or purchaser of any FHA should always ensure that the following information is provided as applicable:

Always consider and properly define the application of the FHA by referring to:

STAMPED: Size, Temperature, Application, Media, Pressure, Ends, Dixon. In addition consider static or dynamic use of hose and the working environment.

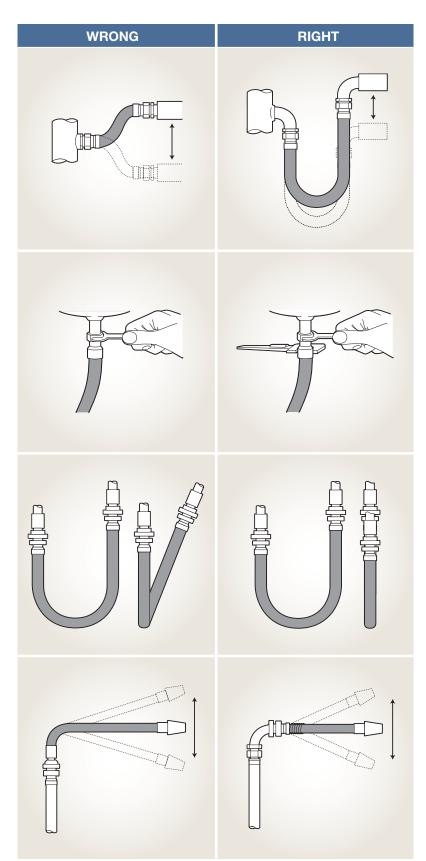
11. Legal Requirements

It is a legal requirement under health and safety law, power regulations and the Pressure Equipment Directive 2014/68/ EU that those responsible for work activities ensure that hazards are adequately identified risks are adequately assessed and that suitable control measures are put into place.





Installation



Flexible Hose Assemblies (FHA's) should always be handled with reasonable care, and should not be subjected to over straining. The design of hose supports and saddles should be to ensure that the minimum bend radius is not compromised.

FHAs should never be forcefully deformed, crushed, twisted or subject to flow shut-off by kinking.

Avoid routing or dragging FHAs over sharp or abrasive surfaces.

FHAs should not be allowed to hang between equipment that can move and cause FHAs to become over-stretched or bent.

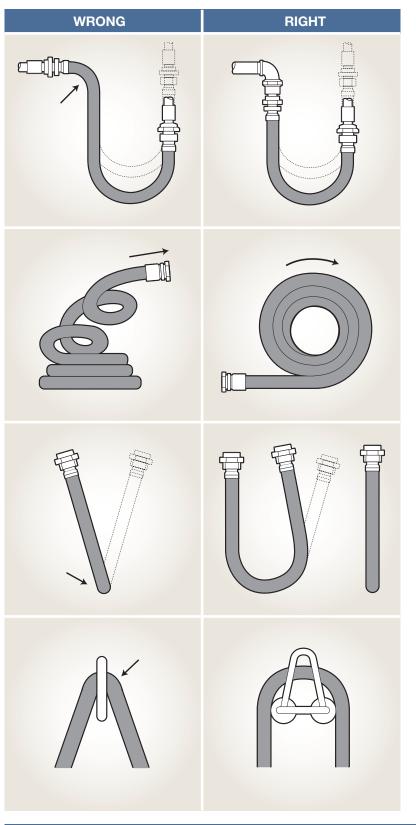
The following considerations should be taken into account before the FHA is installed in either a static or flexing application:

- It is essential that the mating couplings are completely free from foreign matter, burrs etc. Damage, corrosion or contamination to the mating surfaces will cause joint failure in service.
- The installed bend radius of the FHA must not be less than the minimum bend radius specified.
- Union Nuts should be hand tightened at both ends and the FHA be allowed to adopt its natural position prior to tightening.
- FHAs should not be installed in a twisted condition, since this puts unbalanced tension on the hose and reduces the working life of the assembly.
- FHAs should not be installed in applications where compression, axial extension, or torsion could occur.
- Dixon always recommends the use of a 'King' Hose Safety Restraint Cable on FHA's.

Note: Poor installation can cause leaks and contamination



48



Taking Flexible Hose Assemblies Out Of Service

FHA's which have been taken out of service for a temporary period to be subsequently re-used at another time, should always have the media drained from the hose. The FHA should also be cleaned and flushed if required.

The FHA should then be stored in clean, dry conditions. FHA's of rubber and composite construction should be kept in a cool atmosphere protected from direct sunlight.

FHA's which have been identified as being unfit for purpose should have the end couplings removed, and the main carcass of the hose marked as 'Scrap'. It should then be disposed of in line with regional disposal segregation procedures, taking into account decontamination requirements.

For additional advice regarding installation, maintenance and the safe operational use of Flexible Hose Assemblies, please contact a member of the Dixon Sales Team.

BE SAFE - ALWAYS SPECIFY DIXON PRODUCT

Note: Poor installation reduces hose life and can be potentially hazardous



Hose & Coupling Site Safety Survey

At Dixon we recognise the need for onsite safety and how understanding the importance this holds and helps generate a stronger relationship with your customer.

As a result Dixon now offers hose and coupling safety surveys.

Today, plant safety is an ongoing endeavour where it is impossible to be an expert in every field. The use of damaged or misapplied hose couplings and related items occurs. To the untrained eye these hazards may continue to exist until an accident happens threatening not only plant machinery but also the well being of personnel.

Dixon can assist in your efforts to make the facilities you service as safe, efficient and productive as possible.



Onsite Hose Testing & Management

Dixon offer a hose management programme designed to help make your facilities as safe, efficient and productive as possible.

The hose management program includes the regular test and inspection of onsite hoses along with a web based documentation and management tool.

Dixon-Hose Connect is a secure, user friendly web based app. It is a source to allow you to access your Hose Maintenance documentation, including Service History reports and Hose Asset Register via unique tag references and hose identifiers, as well as training videos for your site.

OUR PROGRAM INCLUDES:

A visual inspection of hose assemblies and related accessories
A professionally written report detailing our observations and recommendations for corrective action.
The safety survey report is completely confidential and will only be shown to authorised parties.

Don't Forget:

Hoses from Dixon are Certified to PED 2014/68/EU Module D1 by Lloyds Register Quality Assurance.

When it's got to be right, it's got to be Dixon

For more information contact Dixon today on 01772 323529 or sales@dixoneurope.co.uk





Dixon Terms & Conditions

Limited Warranty

Dixon Group Europe Ltd (herein called "Dixon") warrants the products described herein, and manufactured by Dixon to be free from defects in material and workmanship for a period of one (1) year from date of shipment by Dixon under normal use and service. It's sole obligation under this warranty being limited to repairing or replacing, as hereinafter provided, at its option any product found to Dixon's satisfaction to be defective upon examination by it, provided that such product shall be returned for inspection to Dixon's factory within three (3) months after discovery of the defect. The repair or replacement of defective products will be made without charge for parts or labour. This warranty shall not apply to: (a) parts or products not manufactured by Dixon, the warranty of such items being limited to the actual warranty extended to Dixon by its supplier; (b) any product that has been subject to abuse, negligence, accident, or misapplication; (c) any product altered or repaired by others than Dixon; and (d) to normal maintenance services and the replacement of service items (such as washers, gaskets and lubricants) made in connection with such services. To the extent permitted by United Kingdom law, this limited warranty shall extend only to the buyer and any other person reasonably expected to use or consume the goods who is injured in person by any breach of the warranty. No action may be brought against Dixon for an alleged breach of warranty unless such action is instituted within one (1) year from the date the cause of action accrues. This limited warranty shall be construed and enforced to the fullest extent allowable by applicable United Kingdom law.

OTHER THAN THE OBLIGATION OF DIXON SET FORTH HEREIN, DIXON DISCLAIMS ALL WARRANTIES, EXPRESS OR IMPLIED, INCLUDING BUT NOT LIMITED TO ANY IMPLIED WARRANTIES OF MERCHANTABILITY OR FITNESS FOR A PARTICULAR PURPOSE, AND ANY OTHER OBLIGATION OR LIABILITY. THE FOREGOING CONSTITUTES DIXON'S SOLE OBLIGATION WITH RESPECT TO DAMAGES, WHETHER DIRECT, INCIDENTAL OR CONSEQUENTIAL, RESULTING FROM THE USE OR PERFORMANCE OF THE PRODUCT.

Some products and sizes may be discontinued when stock is depleted, or may require a minimum quantity for ordering.

Dixon Group Europe Ltd is committed to a policy of continuous development, and as such, the above detailed specification and may be subject to change without notice. Dixon Group Europe Ltd reserves the right to change and modify designs and specification without notice.

Pricing

Dixon will always try to maintain pricing, however, with the fluctuation of material cost we may be forced to change prices. Please be aware pricing is subject to change without notice.

Freight/Postage & Carriage Charges

Postage & carriage charges are at the customer's expense and will be charged at current appropriate rates.

Returns

Dixon will allow its customers to return any product for any reason within 30 days of shipment, provided it is received in a saleable condition. The customer must call to receive a CCR number prior to returning goods to Dixon and shipping will be at the customer's expense, unless it is determined Dixon created the reason for the return.

A re-stocking charge of 25% applies to all returns.

Limits of Liability

This catalogue is intended as a product offering. It is not intended to be a user or technical manual. Information in this catalogue is subject to change without notice. All users and distributors of products sold through this catalogue should contact Dixon with questions of use, compatibility, coupling procedures and life of product. Dixon's full time engineering and test staff is always available to recommend uses and to assist distributors and users with questions.

Copyright

Copyright[©] 2018 by Dixon Group Europe Ltd.

All rights reserved. This book is copyrighted material. Use, reproduction or copying of it by anyone other than Dixon is strictly forbidden without its express written consent.



Dixon Europe

Dixon Deutschland GmbH

Godesberger Strasse 20b D–53842 Troisdorf–Spich Germany Tel: +49 (0)2241 844 06-0 Email: info@dixon-deutschland.de

Dixon France

Parc Des Mardelles 44, rue Maurice de Broglie - Bât A15 93600 Aulnay-Sous-Bois France Tel: +33 171 84 10 16 Email: sales@dixonfrance.fr

Dixon Worldwide

Dixon Valve & Coupling Co 800 High Street Chestertown MD 21620 USA Tel: +1 410 778 2000 Email: sales@dixonvalve.com

Dixon Asia Pacific

PO Box 2491 Regency Park SA 5942 Australia Tel: +61 8 8202 6000 Email: enquiries@dixonvalve.com.au

Dixon Middle East

C3-035, PO Box 121599, Saif Zone-Sharjah, United Arab Emirates Tel: +97165741488 Email: sales@dixonme.com

Dixon Russia

17A Aleksandrovskoy Fermi Prospekt 192174 Saint Petersburg Russia Tel: +7 (812) 677 54 47 Email: info@dixonrussia.ru

Dixon Shanghai

Room 801-803 No.3553 North Zhongshan Rd Putuo District Shanghai, China Tel: +86 21 6173 7998 Email: enquiries@dixonvalve.com.cn

Dixon India

90, Virwani Industrial Estate, Western Express Highway, Goregaon East, Mumbai – 400 063, India Tel: +91-22-61949494 / 29271152 Email: salesindia@dixonvalve.com.au

Dixon Group Europe Limited

Dixon House, 350 Leach Place, Walton Summit Centre, Preston PR5 8AS, UK. Telephone: +44 (0)1772 323529 Fax: +44 (0)1772 314664 Email: sales@dixoneurope.co.uk

www.dixoneurope.co.uk / www.dixoneurope.eu

Stay connected with Dixon on for You Tube www.youtube.com/user/DixonValve



Customer Service: +44 (0)1772 323529 Email: sales@dixoneurope.co.uk